UNIVERSIDADE FEDERAL DE SÃO CARLOS CENTRO DE CIÊNCIAS BIOLÓGICAS E DA SAÚDE PROGRAMA DE PÓS-GRADUAÇÃO EM ECOLOGIA E RECURSOS NATURAIS

THAÍS RABITO PANSANI

ISOTOPIC ANALYSIS (δ¹³C, δ¹⁸O) OF PLEISTOCENE MEGAFAUNA IN BRAZILIAN INTERTROPICAL REGION: PALEOECOLOGICAL AND PALEOENVIRONMENTAL INTERPRETATIONS

> SÃO CARLOS - SP 2019

THAÍS RABITO PANSANI

ISOTOPIC ANALYSIS (δ^{13} C, δ^{18} O) OF PLEISTOCENE MEGAFAUNA IN BRAZILIAN INTERTROPICAL REGION: PALEOECOLOGICAL AND PALEOENVIRONMENTAL INTERPRETATIONS

Dissertação apresentada ao Programa de Pós-Graduação em Ecologia e Recursos Naturais, ao Centro de Ciências Biológicas e da Saúde da Universidade Federal de São Carlos, para obtenção do título de Mestre em Ecologia e Recursos Naturais.

Orientadora: Mírian Liza Alves Forancelli Pacheco Co-orientador: Mário André Trindade Dantas



UNIVERSIDADE FEDERAL DE SÃO CARLOS

Centro de Ciências Biológicas e da Saúde Programa de Pós-Graduação em Ecologia e Recursos Naturais

Folha de Aprovação

Assinaturas dos membros da comissão examinadora que avaliou e aprovou a Defesa de Dissertação de Mestrado da candidata Thais Rabito Pansani, realizada em 11/02/2019:

Profa, Dra, Mírian Liza Alves Forancelli Pacheco UFSCar

RDI

da. Dra. Aline Marcele Ghilardi UFSCar

Profa. Dra. Felisa Annamarie Elizabeth Smith UNM

Certifico que a defesa realizou-se com a participação à distância do(s) membro(s) Felisa Annamarie Elizabeth Smith e, depois das arguições e deliberações realizadas, o(s) participante(s) à distância está(ao) de acordo com o conteúdo do parecer da banca examinadora redigido neste relatório de defesa.

hew

Profa, Dra. Mirian Liza Alves Forancelli Pacheco

Remember when you were young? You shone like the sun Shine on, you crazy diamond!

ACKNOWLEDGMENTS

I am grateful to my parents, who always support my career. Thanks to my advisor Prof. Dr. Mírian Liza A. F. Pacheco, who is teaching me since my undergraduate degree. Thanks to my co-advisor, Prof. Dr. Mário A. T. Dantas, who I met at a Paleontology conference, said how I admired his work, asked to work with him, and he, completely open and willing to share his teachings and passions about Science, confidently accepted me as his student. Hence, I learned a lot with him and we shared good times in this Paleontology journey. Thank you, Dantas, for all patience and for didn't giving up on me. Thanks to UFSCar (Universidade Federal de São Carlos) and PPGERN (Programa de Pós-Graduação em Ecologia e Recursos Naturais) for my Master's degree and financial support to presente my results in scientific events. Thanks to CNPq (Conselho Nacional de Desenvolvimento Científico e Tecnológico) for my master' scholarship and funds [CNPq proc. 404684/2016-5]. Thanks to Dr. Alexander Cherkinsky, for collaboration and partnership on this work. Thanks to all my friends who support me during this hard and important stage of my life. Thank you, 14 yearsold me, for dreaming about Biology, Ecology, Paleontology. I hope you're proud of where we are.

RESUMO

A partir de reconstrução paleoecológica baseada em análises isotópicas de carbono nos estados da Bahia e Mato Grosso do Sul, este recentemente inserido na Região Intertropical Brasileira (RIB), foi possível inferir questões ecológicas de megamamíferos dessas áreas, tais como os recursos consumidos (plantas C3 e C4), largura de nicho e sobreposições de nichos entre espécies. A organização da dinâmica ecológica dos animais estudados em Mato Grosso do Sul é revelada com Holmesina paulacoutoi ocupando a maior largura de nicho dentre os indivíduos com uma dieta equilibradamente balanceada, enquanto Toxodon platensis é o de nicho mais estreito, apresentando alto consumo de gramíneas C₄. Glyptotherium sp. e Eremotherium laurillardi apresentaram dietas balanceadas de plantas C3 e C4. No estado da Bahia, N. platensis apresentou a maior largura de nicho, com dieta mista, e Equus neogeus a mais estreita, com dieta composta exclusivamente por gramíneas C₄. Consequentemente, o valor de sobreposição de nicho desses dois organismos é o mais baixo. E. laurillardi e T. platensis apresentaram dietas balanceadas, com predominância de plantas C₃, enquanto Palaeolama major predomínio de gramíneas C₄. Os valores de oxigênio mostraram uma diferença climática relevante em ambas as áreas, podendo inferir que na Bahia as condições ambientais eram mais secas e talvez mais quentes do que no Mato Grosso do Sul durante algum momento do Pleistoceno Superior. Dentro de uma notória diferença no comportamento alimentar encontrada em uma das espécies em comum de cada área de estudo (T. platensis), é reconhecida a grande plasticidade ecológica dessa espécie, assim como é possível explorar possíveis pressões ecológicas e dinâmicas ambientais que ocorreram no Brasil durante momentos paleoclimáticos específicos do Pleistoceno Superior, caracterizando mudanças de comportamento e estratégias ecológicas das suas comunidades de megamamíferos.

Palavras-chave: Paleoecologia, Largura de nicho, Paleoclima, Estratégias ecológicas

ABSTRACT

By paleoecological reconstruction based on carbon isotopic analysis in Bahia State and Mato Grosso do Sul State, recently inserted in the Brazilian Intertropical Region (BIR), it was possible to infer ecological aspects of megamammals from these area, as well as the resources consumed (plants C_3 and C_4), niche width and niche overlaps between species. The organization of the ecological dynamics of the animals studied in Mato Grosso do Sul State is related of Holmesina paulacoutoi with the highest niche width, with a balanced diet, while Toxodon platensis is the one with the narrowest niche width, presenting high consumption of C₄ grasses. Glyptotherium sp. and Eremotherium laurillardi showed balanced diet of C₃ and C₄ plants. In Bahia State, N. platensis presented the highest niche width, with mixed diet, and Equus neogeus the narrowest one, with an exclusive C_4 diet. Consequently, the niche overlap for these both individuals was the lowest. E. laurillardi and T. platensis presented mixed-feeding diets, with predominance of C₃ plants, while Palaeolama major predominance of C₄ grasses. The oxygen values showed a relevant climatic difference in both areas, being able to infer that in Bahia State the environmental conditions were drier and hotter than in Mato Grosso do Sul State, during some age of the late Pleistocene. Within a notorious difference in the feeding behavior found in one of the common species of each localities (T. platensis), the great ecological plasticity of this species is recognized, as well as it is possible to explore possible ecological pressures and environmental dynamics that occurred in Brazil during specific paleoclimate moments in the late Pleistocene, characterizing behavioral changes and ecological strategies of its megamammals communities.

Keywords: Paleoecology, Niche width, Paleoclimate, Ecological strategies

LIST OF FIGURES

Figure 1. Geological table with eras, periods and epochs within Quaternary.	12
Figure 2. List of species studied: paleontological systematic.	12
Figure 3. Map of paleozoogeographic zones in Late Pleistocene of Brazil	(grey).
Brazilian Intertropical Region (BIR) in purple, Transition Zone (São Paulo) in	orange
and part of Pampean Region (Rio Grande do Sul, Uruguay and Argentina) in	yellow
	14
Figure 4. Brazil, highlighting Bahia State, in red Ourolândia municipality.	17
Figure 5. Toca dos Ossos Cave, outside (A) and inside (B) the cave.	17
Figure 6. Brazil, highlighting Mato Grosso do Sul State.	19
Figure 7 - Miranda River, locality where it was collected material studied.	19
Figure 8. Niche width for specimens from Bahia State.	22
Figure 9. Niche width for specimens from Mato Grosso do Sul State.	22

SUMMARY

1	CHAPTER 1: INTRODUCTION	
1.1.	Pleistocene South American megafauna	
1.2.	Brazilian Intertropical Region	
1.3.	The use of isotopes in Paleontology: "You are what you eat"	
1.4.	Regional Setting	16
1.4.1.	Bahia State, Brazil	16
1.4.2.	Mato Grosso do Sul State, Brazil	18
1.5.	Perspectives, goals and approaches	
1.6.	General considerations	20
	REFERENCES	24
2	CHAPTER 2: SCIENTIFIC PAPER	32

1 CHAPTER 1: INTRODUCTION

1.1. Pleistocene South American megafauna

The Pleistocene epoch is within the Quaternary period (Figure 1), the present period of Earth's life. Pleistocene embraces the last 2.6 million of years until ~11 thousand years, what brand the Pleistocene-Holocene transition. During Quaternary, life documented high diversity of landscapes, tectonic, geographic, environmental and climate changes (Ortiz-Jaureguizar & Cladera, 2006; Ehlers et al., 2011; Bacon et al., 2016), and the origin and evolution of *Homo sapiens* (*e.g.* Stringer et al, 2016). Diversity of megamammals throughout America, pre-historic human migrations to America, they coexistence with megafauna and the recent extinction of this represented fauna are still subject of researches and debates (*e.g.* Dillehay, 2002; Barnosky et al., 2004; 2016, Haynes, 2018; Smith et al., 2018).

Along the Cenozoic era, South America was mostly of time an island and it resulted in characteristic biotas and endemic species of this continent. Some of the most important biogeographic events that occurred in Cenozoic South America and originated peculiar flora and fauna were the disconnection with Antarctica, sea-level changes and formation of the Isthmus of Panama (Ortiz-Jaureguizar & Cladera, 2006; Prevosti & Forasiepi, 2018). Connection of North and South America, due to the Isthmus of Panama, portion of land that linked the continent around ~3.5–2.8 million of years during the Late Pliocene (Webb, 1985, 1991; Bacon et al., 2015; O'Dea et al., 2016) was crucial for diversity of American mammals and ecological dynamics of each community. Several taxa migrated from North to South America and vice versa. This important event of dispersion is named "the Great American Biotic Interchange" – GABI (Simpson 1980; Webb 1985).

Some of South American mammals which migrated to North America are the extant armadillo *Dasypus novemcinctus* Linnaeus, 1758 and the extinct ground sloth *Megalonyx* Harlan 1825 and *Glyptodon* Owen 1939. From North to South America can be list the feline *Smilodon* Lund 1841, the artiodactyl *Palaeolama* Gervais 1869 and the gomphothere *Cuvieronius* Osborn 1923. Besides the role on the transition of land-mammal species, the GABI was also important for other taxa migrations, like reptiles, amphibians (Vanzolini & Heyer 1985) and flightless birds (Pelegrin et al., 2018), as well as for oceanic circulation, climate and atmospheric contexts.

Representatives of the Brazilian Pleistocene megafauna were initially and deeply studied by Lund (*e.g.* Lund 1840) and Paula Couto (*e.g.* Paula Couto 1979). Individuals belonging to the term of "megafauna" are basically classified about its size (body mass > 44 kg Barnosky et al., 2004, body mass > 1000 kg; Prevosti & Vizcaíno 2006). Causes of its extinction in American continent is very discussed, with most notorious possibilities explained by climate change (*e.g.* Rabanus-Wallace et al., 2017), such as expansion of humid forests characteristic of Holocene (De Vivo & Carmignotto, 2004), human interaction (Fariña et al., 2014), and combination of them (Barnosky & Lindsey, 2010; Haynes, 2018). South America experienced the major loss of animal taxa (Barnosky et al., 2004), losing entire orders, such as Notoungulata and Litoptern: ungulates who disappeared and left no line of descendants which we can compare and restore its ecology.

Consequences in modern ecosystem are also debated. These megamammals played an important role on landscape structure and ecosystem functions (Bakker et al., 2015; Barnosky et al., 2016), on nutritional composition of soil, water and atmospheric (Doughty et al, 2013; 2016) and its absence certainly affected ecologically the planet local, regionally and globally (Smith et al., 2015; Malhi et al., 2016; Galetti et al., 2017; Onstein et al., 2018).

Animals studied here (Figure 2) are all large-bodied herbivorous mammals, from orders still extant to others completed extinct. Compose this work the giant ground sloth *Eremotherium laurillardi* Lund 1842, with a Panamerican distribution (Cartelle & De Iuliis, 1995), the giant armadillo *Glypotodon* sp. and its relative *Holmesina paulacoutoi* Cartelle and Bohorquez 1985, the camelid *Palaeolama major* Liais 1872, the horse *Equus (Amerhippus) neogeus* Lund 1840, and the extinct proboscidean *Notiomastodon platensis* Ameghino, 1888. All individuals are well or new already known for the Brazilian Intertropical Region (BIR), as well as others regions in South America (*e.g.* Prado et al., 2011; Dantas et al., 2013b).

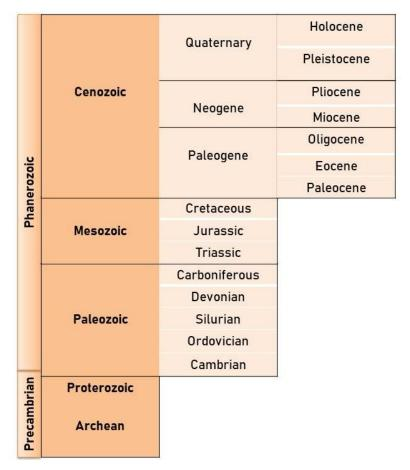


Figure 1. Geological table with eras, periods and epochs within Quaternary. Adapted from International Chronostratigraphic Chart (2018).

XENARTHRA	NOTOUNGULATA	PROBOSCIDEA		
TARDIGRADA	TOXODONTIA	Gomphotheriidae		
Megatheriidae	Toxodontidae	Notiomastodon platensis		
Eremotherium laurillardi	Toxodon platensis			
CINGULATA	ARTIODACTYLA	PERISSODACTYLA		
Glyptodontidae	TYLOPODA	Equidae		
Glyptodon sp.	Camelidae	Equus neogeus		
	Palaeolama major			
Pampatheriidae				
Holmesina paulacoutoi				
Figure 2 List of species studied: paleontological systematic				

Figure 2. List of species studied: paleontological systematic.

1.2. Brazilian Intertropical Region

The Brazilian Intertropical Region (BIR) was initial defined by Cartelle (1999) as a zoogeographic region which includes 12 brazilian states, from northeast of country: Bahia (BA), Sergipe (SE), Pernambuco (PE), Alagoas (AL), Paraíba (PB), Rio Grande do Norte (RN), Ceará (CE), Piauí (PI), southeast of country: Minas Gerais (MG), Espírito Santo (ES), Rio de Janeiro (RJ), and central-west of country: Goiás (GO). Current ecosystem of these regions is Cerrado *stricto sensu* (dry/wet season's alternation) and Caatinga, warm and dry ambient. These phytophysiognomies are currently more similar to savannas, and it is presumed that along the Plesitocene it were an open dry Savana-like ambient.

Cartelle defines BIR as a region with presence of autochthonus (endemic of intertropical region) and allochthonus (originated in temperate regions) Pleistocene megamammals (20,000–10,000 years BP). Some of autochthonus species are *Eremotherium laurillardi* Lund 1842 and *Holmesina paulacoutoi* Cartelle and Bohorquez 1985, and some of allochthonus species include *Toxodon platensis* Owen 1837, *Equus (Amerhippus) neogaeus* Lund 1840, and *Palaeolama major* Liais 1872, all specimens studied in this work.

São Paulo (SP), the only southeast' state of Brazil excluded in BIR, is considered by Cartelle (1999) and Ghilardi et al. (2011) as a transition zone – with presence of species from BIR and from the Pampean region (Rio Grande do Sul – Brazil, Uruguay and Argentina), two different climatic and ecological areas. Oliveira et al. (2017) highlights the taxonomical affinity of Mato Grosso do Sul State with BIR and São Paulo, and considered that Mato Grosso do Sul should be included in BIR, corroborated by Pansani et al. (2016). In this present work the BIR is considered including Mato Grosso do Sul State (Figure 3), and specimens of this State is, unprecedented, isotopically analyzed and ecologically discussed.

Recent studies have been made an effort to better understand the paleoecology of megamammals from BIR by diverse paleoecological methods and procedures, such as dental micro-wear (*e.g.* Asevedo et al., 2012) and stable isotopes (*e.g.* Dantas et al., 2013a; Pereira et al., 2013; França et al., 2014; Dantas et al., 2017).



Figure 3. Map of paleozoogeographic zones in Late Pleistocene of Brazil (grey). Brazilian Intertropical Region (BIR) in purple, Transition Zone (São Paulo) in orange and part of Pampean Region (Rio Grande do Sul, Uruguay and Argentina) in yellow.

1.3 The use of isotopes in Paleoecology: "you are what you eat".

Stable isotope analysis in Paleoecology has been used to infer diet $(\delta^{13}C/\delta^{12}C \text{ and } \delta^{15}N/\delta^{14}N)$ and paleoenvironment $(\delta^{18}O/\delta^{16}O)$ by measures of fossil tissues and bones, due to composition of the life time diet of an organism reflected isotopically in they tissues (Phillips, 2012). Stable isotopes are different chemical forms of the same element, differing in number of neutrons in its nucleus and, consequently, displaying different atomic masses. Each isotope abundance of an element in nature is also different, heavier stable isotopes usually are rarer than lighter ones (Ben-David & Flaherty, 2012).

The use of stable isotope analysis can help to estimate proportional contributions of sources in an animal's assimilated diet (Phillips, 2012), and it is been well working specifically in Mammalogy (Crawford et al., 2008; Ben-David & Flaherty, 2012). The isotopic signature is firstly captured in primary consumers and reflected along next trophic positions. When analyzed diet to estimate proportional contributions of each food resource is interpreted mathematical mixing models – a potential but limited tool that has been studied

and improved (Phillips 2012; 2014; Dantas et al. 2018, *submitted*). Besides diet, other's ecological factors has been under study based on stable isotopes analyses, such as niche dimensions, overlap niches and food web ecology (Bearhop et al., 2004; Newsome et al., 2007; Flaherty & Ben-David, 2010; Rossman et al., 2016).

It is common to use δ^{15} N isotopes for study of carnivore's diet and food webs (*e.g.* Kelly, 2000; Layman et al., 2007; Bocherens et al., 2016; Krajcarz et al., 2016), while for reconstruction of an herbivore diet it is only necessary δ^{13} C isotope values, given that these animals only consumed autotrophic beings (*e,g,* Cerling & Harris, 1999; Bocherens et al., 2017).

Recent works about Paleoecology of Pleistocene megamammals of North (*e.g.* Bravo-Cuevas et al., 2017; Carlson et al., 2017) and South America (*e.g.* Domingo et al., 2012; Bocherens et al., 2016; Dantas et al., 2017; Mendoza et al., 2018) performing isotopes analyses insights paleoenvironment inferences such as diet, habitats and ecological niches, paleoclimate conditions and landscape configurations.

Most common use of stable isotopes in ecological studies is carbon $(\delta^{13}C)$, a very effective mechanism to investigate diet. In terrestrial ecosystem, the main source of carbon is in photosynthesis performed by plants. This biochemical mechanism occurs in three different metabolisms: 1) Calvin Cycle in C₃ plants, 2) Hatch–Slack pathway in C₄ plants and 3) Crassulacean acid Metabolism (CAM) pathway in CAM plants. C₄ and CAM plants have advantage over C₃ plants in warmer, drier and more arid ambients, due to physiological adaptations. C₃ plants, in contrast, has advantage in tropical, humid and shaded ambients with low temperatures, such as forests (Ambrose & DeNiro, 1986).

 C_3 plants are predominant in terrestrial vegetation and it includes trees, shrubs, herbs and some high-latitude grasses, while CAM, most succulents, is the smaller proportion (MacFadden et al., 1994; 1999; Kohn, 2010). Both C_3 and C_4 cycle pathways fractionate carbon in different forms, consequently, in different proportions. This way, is known an average of $\delta^{13}C$ for C_3 plants around -27% and $\delta^{13}C$ for C_4 plants around -13‰, while CAM plants present intermediate values (MacFadden et al., 1994; Koch 1998).

 δ^{18} O values, usually measured in phosphate of tissue (PO₄³⁻), are related to environmental and meteoric water, through oxygen breathed, drinking water

or water present in plants eaten (D'Angela & Longinelli, 1990; Bocherens & Drucker, 2013). Different δ^{18} O values can infer seasonal variations and temperature changes. More positive δ^{18} O values are associated with warmer temperatures, when more negative δ^{18} O values are associated with cooler temperatures (MacFadden, 1999; Bocherens & Drucker, 2013). As long as evapotranspiration is higher in C₄ plants (drier and warmer ambients), it is expected higher δ^{18} O values for grazers (Kohn et al., 1996), herbivore animals which live in open warm areas and ingest most of grasses and remove all biomass from vegetation in its feeding.

1.4. Regional Setting

1.4.1. Bahia State, Brazil

Toca dos Ossos Cave (10°55"52"S/41°03'24"W), is in the city of Ourolândia, in Bahia State, northeast of Brazil (Figure 4 and 5). The Cave has paleontological, archaeological and speleological importance, highlight the several findings of large mammalian fossil bones, such as edentulous mega herbivores (Cartelle, 1992). It is inserted in limestone mass of Caatinga Formation (Cartelle, 1992; Lessa et al., 1998), distributed along the Salitre, Verde and Jacaré river valleys, with fluvial origin (Cartelle, 1992). It is also noted that in this cave there is fossil associated with fluvial sediments, what can infer a deposition mechanism of fossil's input into the cave (Auler et al., 2003).

Its conduits occur on several levels, all of which contain fossils, with more complete skeletal presences at superior level and greater presence of disjointed pieces at bottom levels (Cartelle, 1992).

Fossils here studied (*Palaeolama major* and *Eremotherium laurillardi*) were collected by Mário A. T. Dantas, co-advisor of the author, and available to this study. Besides it, it was studied three other taxa whose isotopic values is already available in the literature: *Equus neogaeus (*MacFadden et al., 1999), *Notiomastodon platensis* (= *Stegomastodon waringi*; Sánchez et al., 2004; Mothé et al., 2012) and *Toxodon platensis* (MacFadden, 2005).

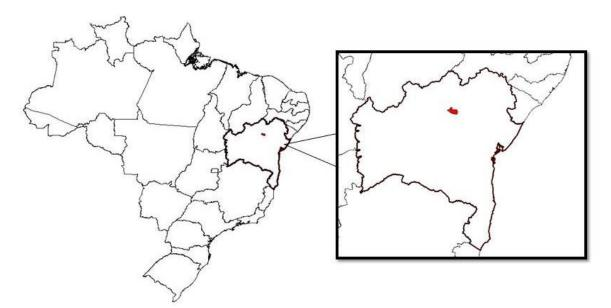


Figure 4. Brazil, highlighting Bahia State, in red Ourolândia municipality.




Figure 5. Toca dos Ossos Cave, outside (A) and inside (B) the cave. Photo: Ricardo Fraga (2015).

1.4.2. Mato Grosso do Sul State, Brazil

Miranda River (20°14'27.30"S/56°23'59.30"W) is a water course of Mato Grosso do Sul State, southwestern of Brazil (Figure 6 and 7). It is a tributary of the Paraguay River, a major river in south-central South America, and there's as a main affluent the Aquidauana River.

In Pantanal Formation, a Quaternary basin in Mato Grosso do Sul and Miranda River region, there are records of Pleistocene megamammals along its territory, including calcareous caves (Scheffler et al., 2010) and extant animals typical of open vegetation (Perini et al., 2009). For interpretations of specimens' fossil presents and its characteristics, a possible scenario for Pleistocene-Holocene in Mato Grosso do Sul (Serra da Bodoquena) was typical region with open vegetation and wetlands, with megafauna associated with medium and small sized mammal communities (Salles et al., 2006; Perini et al., 2009).

Besides Mato Grosso do Sul State has a large fossiliferous potential in Pleistocene megafauna, few studies on this locality has been made, and mostly of all focus on taxonomical and register of occurrences, missing paleoecological data for these animals. Here it is made the first paleoecological investigation based on isotopic analyses for megamammals from Mato Grosso do Sul State.

Fossils here studied were collected by this author and Alessandro Marques de Oliveira, in 2014 (Figure 7), thanks to solidarity of a resident who donated us the material, Manoel Messias A. Silva. Taxonomical identifications and other paleontological comments are found in Pansani et al. (2016).

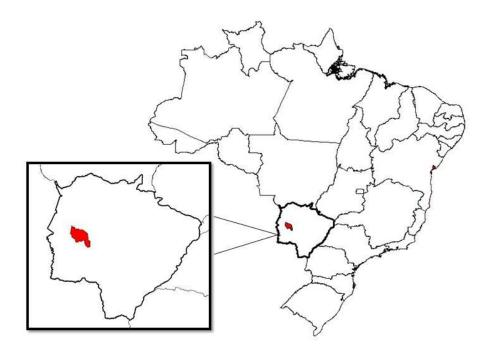


Figure 6. Brazil, highlighting Mato Grosso do Sul State, in red Miranda municipality.



Figure 7. Miranda River, locality where it was collected material here studied. Photo: Pansani et al., (2016).

1.5. Perspectives, goals and approaches

In view of the context explored, this work recognizes the importance that Brazilian Intertropical Region (BIR) has in the understanding of Brazilian and South American Pleistocene megamammals. Owed Mato Grosso do Sul State had recently been added to this paleobiogeography region, and due to its few paleoecological and none isotopic studies of its paleofauna, the first purpose of this work was to generate isotopic data for its megamammals, cooperating with the knowledge of ecological aspects of the megafauna from this region and the environment where they lived. Additionally, do the same to megamammals from Bahia State (by new and already available taxa), and finally compare these two localities, in terms of paleoclimate conditions and feeding behavior of similar species.

To examine if these both regions was similar or different in paleoclimate and paleoecological aspects, the main goal of this work is to test the hypotheses that (1): the diet behavior of megamammals species from Mato Grosso do Sul State was likely than megamammals species from Bahia State, especially the same individuals present in both areas (none or few differences), and (2): the climate conditions (temperature, humidity) was similar in both areas at some age during the late Pleistocene, once these two areas are within a greater paleobiogeographic region (the Brazilian Intertropical Region).

For this purpose, analysis and interpretations were based on stable isotopic techniques and mathematical and ecological models, thanks to possibility of send the material to Center for Applied Isotope Studies, University of Georgia, and thus possible to explore the results obtained through an isotopic calculation methodology where it is analyzed the proportion of two resources (C_3 and C_4 plants) in herbivorous diets.

This work was submitted as a paper (Chapter 2) to the scientific journal "Palaeogeography, Palaeoclimatology, Palaeoecology" in November 2018.

1.6. General considerations

Carbon carbon isotopic analyses of fossil tooth and bones of megammamals from two localities in the Brazilian Intertropical Region (BIR): Mato Grosso do Sul and Bahia States, indicate a predominantly mixed-feeding ddiet style for mainly individuals recovered in both localities, including C₃ and C₄

plants. Highlights the diet of *T. platensis*, which is balanced C_3/C_4 mixed in Bahia State, but predominantly C_3 in Mato Grosso do Sul State. This pattern may indicate a good adaptation owing to different landscape configurations, in terms of vegetation, in both areas. This species appears to have had an ecological flexibility and plasticity, being able to exist in environments despite the unavailability of certain food items or other possible ecological pressures. And with this advantage, it's questionable if only climate change has been able to cause the extinction of these organisms (megafauna). And if so, how drastic it should have been. Although this is a first step with a low N, our results and interpretations proposes that studies with a bigger set of data and locations in the BIR should be performed. A better understanding of the paleoecology of these megamammals in the late Pleistocene-early Holocene can represent important information when trying to elucidate paleobiogeographic patterns in the distribution of megamammals in Brazil and South America.

Moreover, there is a noteworthy difference in average oxygen values, higher in specimens from Bahia State when compared with those of Mato Grosso do Sul State, suggesting a colder and wetter climate for Mato Grosso do Sul State and warmer conditions for Bahia State. Different feeding diet behaviors were observed for *T. platensis*, which presented a diet consisting of predominantly consumption of C₄ grasses in Mato Grosso do Sul State, while in Bahia it presented a consumption of both resources (C₃ and C₄ plants). This notorious difference found in each region for this species can reflect casual ecological pressures or environmental dynamics that occurred on the environment, resulting in behavior changes and ecological strategies.

Niche width for Bahia State show *E. neogeus* as a specialist grazer, with lowest niche width. All other species are generalists with intermediate niche widths. *N. platensis* has the broadest niche width (Figure 7). In Mato Grosso do Sul State, a role of specialist is performed by *T. platensis*, with the lowest niche width. Other species are generalists with similar broad niche widths (Figure 8).

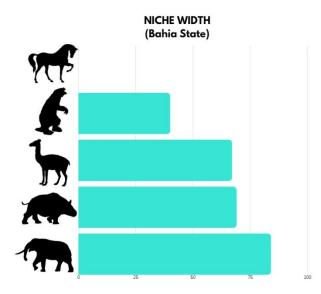


Figure 8. Niche width for specimens from Bahia State. *E. neogeus* (BA = 0), *E. laurillardi* (BA = 0.40), *P. major* (BA = 0.67), *T. platensis* (BA = 0.69) and *N. platensis* (BA = 0.84).

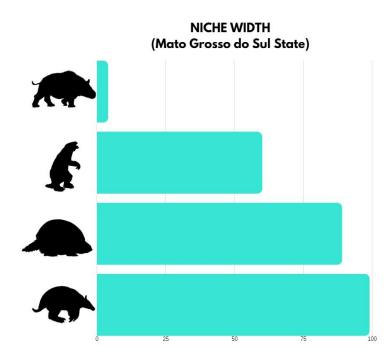


Figure 9. Niche width for specimens from Mato Grosso do Sul State. *T. platensis* (*BA* = 0.04), *E. laurillardi* (*BA* = 0.60), *Glyptotherium* sp. (*BA* = 0.89), *H. paulacoutoi* (*BA* = 0.99).

Deepening the possibilities of the results from this work by oxygen analyses, we can also suggest the possibility that Mato Grosso do Sul State acted as a refugee area or a contact zone during the late Pleistocene, during moments of alternation of wet and dry climates in the tropical regions, especially for the northeast of the BIR. Based on the refuge theory (Haffer 1969), in front of climate fluctuations, forests retreated to small areas with constant humidity and geographical isolation during the Quaternary Ice Ages in South America (e.g. Ab'Sáber, 1977, 2006). It is possible that mammal individuals migrated from northeast of BIR, a region highly influenced by the intertropical climate fluctuations at late Pleistocene (Ab'Sáber, 1957), during drier and warmer conditions and periods of reduced rainfall in the northeast to areas of most moisture, such as the Amazonia Basin (e.g. Haffer 1969) and probably the Midwest Brazil – Mato Grosso do Sul State included (Barbosa et al., 2012; 2016). The suggestion of a possible route of migration to this geographic area (acted like a refugee area) can be reasonable and supported when compared to the late Pleistocene of Pampean region migration - when it is possible that species migrated into Intertropical regions due to adverse and extremes climate conditions in the south Pampean (e.g. Prado et al., 1987, Tonni et al., 1999).

Through the scenario explored above, it is possible to infer that these megamammals from Mato Grosso do Sul and Bahia States lived in a mosaic of a diverse landscape, composed by dry grasslands and leafy vegetation, but different climate patterns. We reinforce the necessity of more studies in these and other areas within the Brazilian Intertropical Region (BIR), a bigger set of data focusing on larger collections and paleoecological analysis of new species, and future dating.

The inferences of this study presents unpublished data for the region of Mato Grosso do Sul State, in the Brazilian Intertropical Region, and highlights a paleoenvironmental and paleoecological variability within the Brazilian Intertropical Region. Besides to point out the importance of deepening the paleoecological studies in this region, raises the question if the sharing of species is enough to define the BIR regions, as well it is currently defined. Similar studies in even other Brazilian sites (outside the BIR) may contribute to the refinement of paleobiogeographic delimitations.

REFERENCES

Ab'Sáber, A. N., 1957. Conhecimento sobre flutuações do Quaternário do Brasil. Boletim da Sociedade Brasileira de Geologia 6-6, p. 41-48.

Ab'Sáber, A. N., 1977. Spaces occupied by the expansion of dry climtes in South America during the Quaternary ice ages. Paleoclimas 3, p. 71-78.

Ab'Sáber, A. N., 2006. Brasil: Paisagens de exceção: o litoral e o Pantanal Mato-Grossenses: patrimônios básicos: Ateliê Editorial, 182 pp.

Ambrose, S. H., DeNiro, M. J. 1986. The isotopic ecology of East African mammals. Oecologia 69, 395-406.

Asevedo, L., Winck, G. R., Mothé, D., Avilla, L. S. 2012. Ancient diet of the Pleistocene gomphothere Notiomastodon platensis (Mammalia, Proboscidea, Gomphotheriidae) from lowland mid-latitudes of South America: Stereomicrowear and tooth calculus analyses combined. Quaternary International 255, 42-52.

Auler, A. A., Piló, L. B., Smart, P. L., Wang, X., Neves, W. A., Edwards, L. 2003. Cronologia e processos de deposição da megafauna Quaternária em cavernas brasileiras. In: IX Congresso da Associação Brasileira de Estudos do Quaternário/II Congresso do Quaternário de Países de Línguas Ibéricas/II Congresso sobre Planejamento e Gestão da Zona Costeira dos Países de Expressão Portuguesa. Recife, PE. Publicação em CD Rom. São Paulo, Associação Brasileira de Estudos do Quaternário.

Barbosa, E. F. F. M. 2012. As evidências paleoclimáticas do sudoeste do município de Corumbá/MS. Revista Geonorte 2-4, 421-433.

Barbosa, E. F. F. M., 2016. A Teoria dos Refúgios e as evidências paleoclimáticas do Pantanal Mato-Grossense. Geofronter 1-2, 107-135.

Barnosky, A. D., Koch, P. L., Feranec, R. S., Wing, S. L. & Shabel, A. B. 2004. Assessing the causes of Late Pleistocene extinctions on the continents. Science 306, 70-75.

Barnosky, A. D., Lindsey, E. L. 2010. Timing of Quaternary megafaunal extinction in South America in relation to human arrival and climate change. Quaternary International 217, 10–29.

Barnosky, A. D., Lindsey, E. L., Villavicenio, N. A., Bostelmann, E., Hadly, E. A., Wanket, J., Marshall, C. R. 2016. Variable impact of late-Quaternary megafaunal extinction in causing ecological state shifts in North and South America. PNAS 113-4,856-861.

Bacon, C. D., Silvestro D., Jaramillo, C., Smith, B. T., Chakrabarty, P., Antonelli, A. 2015. Biological evidence supports an early and complex emergence of the

Isthmus of Panama. Proceedings of the National Academy of Sciences U.S.A. 112, 6110–6115

Bacon, C. D., Molnar, P., Antonelli, A., Crawford, A., Montes, C. 2016. Quaternary glaciation and the Great American Biotic Interchange. Geology 44, 375–37.

Bakker, E., Gill, J., Johnson, C., Vera, F., Sandom, C., Asner, G., Svenning, J. 2015. Combining paleo-data and modern exclosure experiments to assess the impact of megafauna extinctions on woody vegetation. Proceedings of the National Academy of Sciences 113-4, 847-855.

Bearhop, S., Adams, C. E., Waldron, S., Fuller, R. A., Macleod, H. 2004. Determining trophic niche width: a novel approach using stable isotope analysis. Journal of Animal Ecology 73, 1007-1012.

Ben-David, M., Flaherty, E. A. 2012. Stable isotopes in mammalian research: a beginner's guide. Journal of Mammalogy 93, 312–328.

Bocherens, H., Drucker, D. G. 2013. Terrestrial Teeth and Bones. In: Elias S.A. (ed.) The Encyclopedia of Quaternary Science 1, 304-314.

Bocherens, H., Cotte, M., Bonini, R.; Scian, D., Straccia, P., Soibelzon, L., Prevosti, F. 2016. Paleobiology of Sabretooth Cat *Smilodon Populator* in the Pampean Region (Buenos Aires Province, Argentina) Around the Last Glacial Maximum: Insights from Carbon and Nitrogen Stable Isotopes in Bone Collagen 449, 463-474.

Bocherens, H., Cotte, M., Bonini, R., Scian, D., Straccia, P., Soibelzon, L., Prevosti, F.J., 2017. Isotopic insight on paleodiet of extinct Pleistocene megafaunal xenarthrans from Argentina. Gondwana Research 48, 7-14.

Bravo-Cuevas, V. M., Rivals, F., Priego-Vargas, J. 2017. Paleoecology (δ 13C and δ 18O stable isotopes analysis) of a mammalian assemblage from the late Pleistocene of Hidalgo, central Mexico and implications for a better understanding of environmental conditions in temperate North America (18°– 36°N Lat.) Palaeogeography, Palaeoclimatology, Palaeoecology 48, 632-643.

Carlson, K., Bement, B. B., Culleton, B. J.; Kennett, D. J. 2017. A Younger Dryas signature in bison bone stable isotopes from the southern Plains of North America. Journal of Archeological Science: Report 7, 1259-1265.

Cartelle, 1992. Edentata e Megamamíferos Herbívoros Extintos da Toca dos Ossos (Ourolândia, BA, Brasil). PhD Thesis, Universidade Federal de Minas Gerais.

Cartelle, C., De Iuliis, G. 1995. *Eremotherium laurillardi*: the Panamerican Late Pleistocene Megatheriid Sloth. Journal of Vertebrate Paleontology, 15-4, 830-841.

Cartelle, 1999. Pleistocene mammals of the Cerrado and Caatinga of Brazil. In: Eisenberg, J.B., Redford, K.H. (Eds.), Mammals of the Neotropics. The Central Neotropics. University of Chicago Press, Chicago, 27-46.

Cerling, T. E., Harris, J. H. 1999. Carbon isotope fractionation between diet and bioapatite in ungulate mammals and implications for ecological and paleoecological studies. Oecologia 120, 347-363.

Crawford, K., McDonald, R. A., Bearhop, S. 2008. Applications of stable isotope techniques to the ecology of mammals. Mammal Review 38-1, 87-107.

D'Angela, D., Longinelli, A. 1990. Oxygen isotopes in living mammal's bone phosphate: Further results. Chemical Geology: Isotope Geoscience section 86-1, 75-82.

Dantas, M. A. T., Dutra, R. P., Cherkinsky, A., Fortier, D. C., Kamino, L. H. Y., Cozzuol, M. A., Ribeiro, A. S., Silva, F. V. 2013a. Paleoecology and radiocarbon dating of the Pleistocene megafauna of the brazilian intertropical region. Quaternary Research 79, 61-65.

Dantas, M. A. T., Xavier, M. C. T., França, L. M., Cozzuol, M. A., Ribeiro, A. S., Figueiredo, A. M. G., Kinoshita, A., Baffa, O. 2013b. A review of the time scale and potential geographic distribution of *Notiomastodon platensis* (Ameghino, 1888) in the late Pleistocene of South America. Quaternary International 317, 73-79.

Dantas, M. A. T., Cherkinsky, A., Bocherens, H., Drefahl, M., Bernardes, C., França, L. M. 2017. Isotopic paleoecology of the Pleistocene megamammals from the Brazilian Intertropical Region: Feeding ecology (δ13C), niche breadth and overlap. Quaternary Science Reviews 170, 152-163.

De Vivo, M. Carmignotto, A. P. 2004. Holocene vegetation change and the mammal faunas of South America and Africa. Journal of Biogeography 31-6, 943-957.

Dillehay, T. D. 2002. Climate and Human migrations. Science 298, 764-765.

Domingo, L., Prado, J. L., Alberdi, M. T. 2012. The effect of paleoecology and paleobiogeography on stable isotopes of Quaternary mammals from South America. Quaternary Science Reviews 55, 103-113.

Doughty, C. E., Wolf, A., Malhi, Y. 2013. The legacy of the Pleistocene megafauna extinctions on nutrient availability in Amazonia. Nature Geoscience 6-9, 761-764.

Doughty, C. E., Roman, J. Faurby, S., Wolf, A., Haque, A., Bakker, E. S., Malhi, Y., Dunning, J. B. Jr., Svenning, J. C. 2016. Global nutrient transport in a world of giants. Proceedings of the National Academy of Sciences 113-4, 868-73.

Ehlers, J., Gibbard, P. L., Hughes, P. D. 2011. Quaternary Glaciations - Extent

and Chronology, Volume 15: A Closer Look. Elsevier 15, 1108 p.

Fariña, R. A. 2015. Bone Surface Modifications, Reasonable Certainty, and Human Antiquity in the Americas: The Case of the Arroyo Del Vizcaíno Site. American Antiquity 80-1, 193-200.

Fariña, R. A.; Tambusso, S.; Varela, L.; Czerwonogora, A.; Giacomo, M. D.; Musso, M.; Bracco-Boksar, R.; Gascue, A. 2014. Arroyo del Vizcaíno, Uruguay: A Fossil-Rich 30-kaold Megafaunal Locality with Cut-Marked Bones. Proceedings of the Royal Society B 281, 2013–2211.

Flaherty, E. A., Ben-David, M. 2010. Overlap and partitioning of the ecological and isotopic niches. Oikos 119-9, 1409-1416.

França, L.M., Dantas, M.A.T., Bocchiglieri, A., Cherckinsky, A., Ribeiro, A.S., Bocherens, H. 2014. Chronology and ancient feeding ecology of two upper Pleistocene megamammals from the Brazilian Intertropical Region. Quaternary Science Reviews 99, 78-83.

Galetti, M., Moleón, M., Jordano P., Pires M. M., Guimarães, P.R., Pape, T., Nichols, E., Hansen, D., Olesen, J. M., Munk, M., de Mattos J. S., Schweiger A. H., Owen-Smith, N., Johnson C. N., Marquis R. J., Svenning J. C. 2017. Ecological and evolutionary legacy of megafauna extinctions. Biological reviews of the Cambridge Philosophical Society 93-2, 845-862.

Ghilardi, A. M., Fernandes, M. A., Bichuette, M. E. 2011. Megafauna from the Late Pleistocene-Holocene deposits of the Upper Ribeira karst area, southeast Brazil. Quaternary International 245, 369-378.

Gröcke, D. R. 1997. Distribution of C3 and C4 Plants in the Late Pleistocene of South Australia Recorded by Isotope Biogeochemistry of Collagen in Megafauna. Australian Journal of Botany 45-3, 607-617.

Haffer, J., 1969. Speciation in amazonian forest birds. Science 165-3889, 131–137.

Haynes, G. 2018. The Evidence for Human Agency in the Late Pleistocene Megafaunal Extinctions. In: Dominick A. DellaSala, and Michael I. Goldstein (eds.) The Encyclopedia of the Anthropocene 1, Oxford: Elsevier, 219-226.

Kelly, J. F. 2000. Stable isotopes of carbon and nitrogen in the study of avian and mammalian trophic ecology. Canadian Journal of Zoology 78, 1–27.

Koch. P. L. 1998. Isotopic reconstruction of past continental environments. Annual Review of Earth and Planetary Sciences 26, 573–613.

Kohn, M. J. 2010. Carbon isotope compositions of terrestrial C3 plants as indicators of (paleo)ecology and (paleo)climate. Proceedings of the Royal Society 107-46, 19691-19695.

Kohn, M. J., Schoeninger, M. J., Valley, J. W., 1996. Herbivore tooth oxygen isotope compositions: Effects of diet and physiology. Geochimica et Cosmochimica Acta 60-2, 3889-3896.

Krajcarz, M., Pacher, M., Krajcarz, M. T., Laughlan, L., Rabeder, G., Sabol, M., Wojtal, P.,Bocherens, H., 2016. Isotopic variability of cave bears ($\delta^{15}N,\delta^{13}C$) across Europe during MIS 3. Quaternary Science Reviews 131, 51–72.

Layman, C. A., Arrington, D. A., Montaña, C. G., Post, D. M. 2007. Can stable isotope ratios provide for community-wide measures of trophic structure within food webs? Ecology 88, 42–48

Lessa, G., Cartelle, C., Faria, H. D., Gonçalves, P. R. 1998. Novos achados de mamíferos carnívoros do Pleistoceno Final – Holoceno em grutas calcárias do Estado da Bahia. Acta Geologica Leopoldensia XXI(46/47), 157-169.

Lund, P.W. 1840. View of the fauna of Brazil previous to the last geological revolution. Magazine of Natural History 4.

MacFadden, B. J., Wang, Y., Cerling, T. E., Anaya, F. 1994. South American fossil mammals and carbon isotopes: a 25 million-year sequence from the Bolivian Andes. Palaeogeography, Palaeoclimatology, Palaeoecology 107-3-4, 257-268.

MacFadden, B. J., Cerling, T. E., Harris, J. N., Prado, J., 1999. Ancient latitudinal gradients of C3/C4 grasses interpreted from stable isotopes of New World Pleistocene horse (*Equus*) teeth. Global Ecology and Biogeography 8, 137–149.

MacFadden, B.J., 2005. Diet and habitat of toxodont megaherbivores (Mammalia, Notoungulata) from the late Quaternary of South and Central America. Quaternary Research 64, 113–124.

Malhi, Y., Doughty, C. E., Galetti, M., Smith, F. A., Svenning, J. Terborgh, J. W. 2016. Megafauna and ecosystem function from the Pleistocene to the Anthropocene. Proceedings of the National Academy of Sciences 113-4, 838-846.

Mendoza, P. L., Cartajena, I., Carabias, D., Prevosti, J. F., Maldonado, A., Flores-Aqueveque, V. 2018. Reconstructing drowned terrestrial landscapes. Isotopic paleoecology of a late Pleistocene extinct faunal assemblage: Site GNL Quintero 1 (GNLQ1) (32° S, Central Chile). Quaternary International 463, 153-160.

Mothé, D., Ávilla, L.S., Cozzuol, M., Winck, G.R. Taxonomic revision of the Quaternary gomphotheres (Mammalia: Proboscidea: Gomphotheriidae) from the South American lowlands. Quaternary International 276, 2-7.

Newsome, S. D., Del Rio, C. M., Bearhop, S., Phillips, D. L. 2007. Frontiers in

Ecology and the Environment 5-8, 429-436.

O'Dea, A., Harilaos, A. L., Coates, A. G., Eytan, R. I., Collins, L. S., Cione, A. L., Queiroz, A., Farris, D. W., Norris, R. D., Restrepo-Moreno, S.A., Satallard, R. F., Woodburne, M. O., Aguilera, O., Aubry, M., Berggren, W. A., Budd, A. F., Cozzuol, M. A., Coppard, S. E., Finnegan, S., Gasparini, G. M., Grossman, E. L., Johnson, K. G., Keigwin, L. D., Knowlton, N., Leigh, E. G., Leonard-Pingel, J. S., Marko, P. B., Pyenson, N. D., Rachello-Dolmen, P. G., Soibelzon, E., Soibelzon, L., Todd, J. A., Vermeij, G. J., Jackson, J. B. C. 2016. Formation of the Isthmus of Panama. Science Advances 2(8), e1600883.

Oliveira, A.M., Becker-Kerber, B., Cordeiro, L.M., Borgheza, R., Avilla, L.S.; Pacheco, M.L.A.F.; Santos, C.M.D., 2017. Quaternary mammals from Central Brazil (Serra da Bodoquena, Mato Grosso do Sul) and comments on paleobiography and paleoenvironments. Revista Brasileira de Paleontologia 20-1, 31-44.

Onstein, R. E., Baker, W. J., Couvreur, T. L. P., Faurby, S., Herrera-Alsina, L., Svenning, J., Kissling, D. 2018. To adapt or go extinct? The fate of megafaunal palm fruits under past global change. Proceedings of the Royal Society B 285, 20180882.

Ortiz-Jaureguizar, E., Cladera,G. A. 2006. Paleoenvironmental evolution of southern South America during the Cenozoic. Journal of Arid Environments 66-3, 498-532.

Pansani, T.R., Oliveira, A.M., Pacheco, M.L.A.F.. 2016. Nova ocorrência de megafauna pleistocênica em Mato Grosso do Sul. Revista do Instituto Geológico 37, 73-85.

Paula Couto, C. 1979. Tratado de Paleomastozoologia. Rio de Janeiro: Academia Brasileira de Ciências, 590 p.

Pelegrin, J. S., Gamboa, S., Menéndez, I., Hernández Fernandez, M. 2018. El Gran Intercambio Biótico Americano: uma revisión paleoambiental de evidencias aportadas por mamíferos y aves neotropicais. Ecosistemas 27(1), 5-17.

Pereira, I. C. S., Dantas, M. A. T., Ferreira, R. L. 2013. Record of the giant sloth Valgipes bucklandi (Lund, 1839) (Tardigrada, Scelidotheriinae) in Rio Grande do Norte state, Brazil, with notes on taphonomy and paleoecology. Journal of South American Earth Sciences 43, 42-45

Perini, F.A., Guedes, P.G., Moraes Neto, C.R., Fracasso, M.P.A., Cardoso, K.B., Duhá, D., Salles, L.O. 2009. Carnivores (Mammalia, Carnivora) from the Quaternary of Serra da Bodoquena, Mato Grosso do Sul, Brazil. Arquivos de Museu Nacional 67, 119–128.

Phillips, D. L. 2012. Converting isotope values to diet composition - the use of mixing models. Journal of Mammalogy. American Society of Mammalogists,

Provo, UT 93-2, 342-352.

Phillips, D., Inger, R., Bearhop, S., Jackson, A., Moore, J., Parnell, A., Semmens, B., Ward, E. 2014. Best practices for use of stable isotope mixing models in food-web studies. Canadian Journal of Zoology. NRC Research Press, Ottawa, Canada 92-10, 823-835.

Prado, J. L., Menegaz, N., Tonni, E. P., Salemme, M. C. 1987. Los mamíferos de la fauna local Paso Otero (Pleistoceno tardío), provincia de Buenos Aires. Aspectos paleoambientales y bioestratigráficos. Ameghiniana 24, 217-233.

Prado, J. L., Sánchez, B., Alberdi, M. T. 2011. Ancient feeding ecology inferred from stable isotopic evidence from fossil horses in South America over the past 3 Ma. BMC Ecology 11-15, 1-13.

Prevosti, F.J., Vizcaíno, S.F. 2006. Paleoecology of the large carnivore guild from the late Pleistocene of Argentina. Acta Palaeontologia Polonica 51, 407–422.

Prevosti, F., Forasiepi, A. M. 2018. Evolution of South American Mammalian Predators During the Cenozoic: Paleobiogeographic and Paleoenvironmental Contingencies. Springer Geology. Springer, Cham.

Rabanus-Wallace, M. T., Wooller, M. J., Zazula, G. D., Shute, E., Jahren, A. H., Kosintsev, P., Cooper, A. 2017. Megafaunal isotopes reveal role of increased moisture on rangeland during late Pleistocene extinctions. Nature Ecology & Evolution 1-5, 1-5.

Rossman, S., Ostrom, P. H., Gordon, F., Zipkin, E. F. 2016. Beyond carbon and nitrogen: guidelines for estimating three-dimensional isotopic niche space. Ecology and Evolution 6-8, 2405–2413.

Salles, L.O., Cartelle, C., Guedes, P.G., Boggiani, P.C.; Janoo, A., Russo, C.A.M. 2006. Quaternary mammals from Serra da Bodoquena, Mato Grosso do Sul, Brazil. Boletim do Museu Nacional 521, 1-12.

Sánchez, B., Prado, J.L., Alberdi, M.T., 2004. Feeding ecology, dispersal, and extinction of South american Pleistocene gomphotheres (gomphotheriidae, proboscidea). Paleobiology 30, 146-161.

Scheffler, S.M., Martins, G.R., Kashimoto, E.M., Oliveira, A.M. 2010. Revisão sobre a paleontologia no estado do Mato Grosso do Sul: fósseis e afloramentos descritos. *Brazilian Geographical* Journal, 1, 65-99.

Simpson G. G. 1980. Splendid Isolation. The Curious History of South American Mammals. New Haven; London: Yale University Press.

Smith, F. A., Tomé, C. P., Elliot Smith, E. A., Lyons, K., Newsome, S. D., Stafford, T. W. 2015. Unraveling the consequences of the terminal Pleistocene

megafauna extinction on mammal community assembly. Ecography 39-2, DOI: 10.1111/ecog.01779.

Smith, F.A., Smith, R.E.E., Lyons, S.K., Payne, J.L. 2018. Body size downgrading of mammals over the late Quaternary. Science 360, 310-313.

Stringer, C. 2016. The origin and evolution of Homo sapiens. Philosophical Transactions of the Royal Society B: Biological Sciences 371(1698), DOI: 10.1098/rstb.2015.0237.

Tonni, E. P., Cione, A. L., Figini, A. J. 1999. Predominance of arid climates indicated by mammals in the pampas of Argentina during the Late Pleistocene and Holocene. Palaeogeography, Palaeoclimatology, Palaeoecology 147, 257–281.

Vanzolini, P. E. Heyer, W. R. 1985. The American herpetofauna and the interchange, pp. 475-487 In: Stehli, F. G. Webb S. D., eds. The great American Interchange New York, Plenum Press.

Webb, S.D. 1985. Late Cenozoic mammal dispersal between the Americas, pp. 201–217. In: Stehli, F.G., Webb, S.D., eds. The Great American Biotic Interchange: New York, Plenum Press.

Webb, S. D. Ecogeography and the Great American Interchange. 1991. Paleobiology 17-3, 266-280.

2 CHAPTER 2: SCIENTIFIC PAPER

This chapter is the paper submmited for "Palaeogeography, Palaeoclimatology, Palaeoecology" journal (November 2018).

Isotopic paleoecology (δ^{13} C, δ^{18} O) of Late Pleistocene megafauna from Mato Grosso do Sul and Bahia (Brazilian Intertropical Region)

Thaís Rabito Pansani^{1,*}, Mírian Liza Alves Forancelli Pacheco^{1,2}, Alexander Cherkinsky³, Fellipe Pereira Muniz⁴, Mário André Trindade Dantas⁵

¹Programa de Pós-Graduação em Ecologia e Recursos Naturais, Universidade Federal de São Carlos, São Carlos, SP, Brasil, 13565-905, thais-pansani@hotmail.com ²Laboratório de Estudos Paleobiológicos, Departamento de Biologia, Universidade Federal de São Carlos, Sorocaba, SP, Brasil, 18052-780, forancelli.ufscar@gmail.com ³Center for Applied Isotope Studies, University of Georgia, Athens, GA 30602, USA, acherkin@uga.edu

⁴Laboratório de Paleontologia, Universidade de São Paulo, Ribeirão Preto, SP, Brasil, 14040-900, fellipemuniz@yahoo.com.br

⁵Laboratório de Ecologia e Geociências, Instituto Multidisciplinar em Saúde, Universidade Federal da Bahia – Campus Anísio Teixeira, Vitória da Conquista, BA, Brasil, 45029-094, matdantas@yahoo.com.br

* Corresponding author

Email adress: thais-pansani@hotmail.com Rodovia Washington Luís, s/n, São Carlos - SP, Brasil, 13565-905

Declarations of interest: none

Abstract

Eremotherium laurillardi, Toxodon platensis, Notiomastodon platensis, Equus neogeus, Palaeolama major, Holmesina paulacoutoi and Glyptotherium sp. are some of megamammals that inhabited the Brazilian Intertropical Region (BIR) during the Late Pleistocene. Isotopic Paleoecology (diet, niche width and niche overlap) of these specimens was assessed by δ^{13} C analyses. Our results suggest a generalist diet for most species. E. laurillardi, H. paulacoutoi and Glyptotherium sp. were balanced mixed feeders in Mato Grosso do Sul State, as well as E. laurillardi and N. platensis in Bahia State. E. neogeus and P. major were predominant grazers in Bahia State, with high consumption of C₄ grasses. A differencial diet pattern was found for one megamammal species: T. platensis, a specialist grazer in Mato Grosso do Sul State but a mixed feeder in Bahia State. These results points out to the possibility of distinct ecological pressures or specific vegetation and climate conditions in both regions. Diet reconstructions $(\delta^{13}C)$ for both localities in the BIR suggest an open savanna-like landscape with fragments of forest. δ^{18} O values revealed can distinct climate conditions in these areas, indicating wetter conditions for Mato Grosso do Sul State and corroborating the existence of a moisture corridor in central and southern South America. Also from this, our approach suggests that the definitions of BIR should be revised to include more refined climate data, and other zoogeographic regions around the world could consider the same.

Key words: isotopic analyses, megamammals, niche width, niche overlap, ecological strategies

1. Introduction

South American megafauna was originally composed of several endemic taxa (*e.g. Toxodon* Owen 1837, *Glyptodon* Owen 1839, *Holmesina* Simpson 1930, *Pampatherium* Ameghino 1875, *Glossotherium* Owen 1840, *Mylodon* Owen 1859, *Eremotherium* Spillmann 1948) and North American taxa (*e.g. Notiomastodon* Cabrera 1929, *Smilodon* Lund 1841, *Equus* Linnaeus 1758, *Palaeolama* Gervais 1869) which advanced to South America through a dispersion event known as Great American Biotic Interchange - GABI (Webb, 1985, 2006, Prado and Aberti 2014, Bacon et al., 2016). American megafauna greatly disappeared along with the Late Quaternary Extinctions - LQE (Gill et al., 2009; Barnosky and Lindsey, 2010), and the loss of taxa in South America was more significant when compared to other continents (Barnosky et al., 2004; Koch and Barnosky, 2006; Barnosky and Lindsey, 2010).

Brazilian Intertropical Region (BIR; Figure 1) is a paleozoogeographic region defined by Cartelle (1999) that includes 12 Brazilian States and where dry seasonal forests and savanna-like environments persisted between 20,000 and 10,000 years ago. Recently, the BIR has been expanded to include Mato Grosso do Sul State, located in the Central-Western of Brazil, because of the discovery of many taxa common to both regions (*e.g.* Pansani et al., 2016; Oliveira et al., 2017). The Mato Grosso do Sul State is an important region for the study of the evolution, paleoecology, paleoenvironment and extinction of mammals because of its still understudied fossil richness, especially Quaternary megamammals (*e.g.* Salles et al., 2006; Perini et al., 2009; Oliveira et al., 2017) and the high diversity of medium and large bodied extant mammals (47 species, Tomas et al., 2017). Also, the present vegetation reflects paleobiogeographic events

35

conditioned by climate changes (semi-arid to humid tropical) that South America has experienced since the Late Pleistocene to Holocene (Barbosa, 2012), thus an interesting place to investigate paleoecological aspects of extinct megamammals.

The feeding ecology and ecological dynamics of the Pleistocene megafauna of the Brazilian Intertropical Region have been recently studied based on different methodologies, including the study of stable isotopes (*e.g.* Asevedo et al., 2012; Marcolino et al., 2012; França et al., 2014; Dantas et al., 2017). For more than a decade the use of mammalian tissues (bone and tooth) in stable isotopes analyses has shown that fossils of mammals retain important informations that can reveal unknown aspects of ancient environments and ecology, and even patterns of global changes (*e.g.* MacFadden et al., 1999; Ben-David and Flaherty, 2012; Phillips, 2012; Bocherens and Drucker, 2013). This approach can help us better understand and corroborate studies on the evolution of megafauna and their ecological relation to the environment, often in combination with different methods, such as analysis of functional morphology, ecomorphology, palynology and paleobotanic (*e.g.* Van deer Hammen, 1974; Ferraz-Vincentini and Salgado-Labouriau, 1996; Pennington et al., 2000; Moreno and León, 2003; Bargo et al., 2006; Bargo and Vizcaíno, 2008; Figueirido and Soibelzon, 2009; Soibelzon et al., 2014).

The plant community is the most sensitive indicator of climate in terrestrial environments, especially because it is deeply affected by climate conditions such as rainfall regimes (Feng et al., 2013), and the biodiversity responds to this (Norberg et al., 2012). Changes in disturbance regimes are a natural phenomenon in current ecosystems, but climate changes can show some ecological consequences (Dale et al., 2001), including the migration of tolerant species to specific areas and trophic cascades effects through bottom-up disturbances by complex interactions (Walther, 2010). The understanding of in what manner climate affects modern vegetation can shed light on how climate affected vegetation changes in the past, using the reconstruction of paleodiet and paleoecology of extincinct fossil specie as paleoenvironmental proxies.

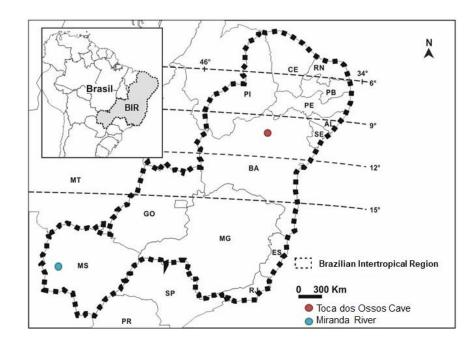


Figure 1. Brazilian Intertropical Region (BIR), accepted here including Mato Grosso do Sul State (adapted from Dantas et al., 2017).

The main goals of this work are: 1) to investigate the diet and ecological aspects of megamammals recovered from Miranda River in Mato Grosso do Sul State and Toca dos Ossos Cave in Bahia State based on δ^{13} C analyses; 2) investigate the climate condition of two areas within the Brazilian Intertropical Region based on δ^{18} O analyses and 3) to compare the paleoecology of the species analyzed and the paleoenvironmental conditions of both areas. Unfortunately, without the dating of material it is difficult to compare the results during an exactly age in the Pleistocene. However, due to the existence of dating of Late Pleistocene megamammals in regions in brazilian Central-West, near Mato Grosso do Sul State (*e.g.* Goiás Paulo and Bertini (2015) and Mato Grosso Vialou and Vialou (2009), and for the cave where our specimes were collected

in Bahia State (*e.g.* Cartelle, 1992, MacFadden 1999, 2005) we consider here as a hypothesis that all species from Mato Grosso do Sul and Bahia State are from that same range of Late Pleistocene.

2. Material and methods

2.1. Samples choice and aspects

Samples of four species (*Eremotherium laurillardi* Lund 1842, *Glyptotherium* sp., *Holmesina paulacoutoi* (Cartelle and Bohorquez 1985), and *Toxodon platensis* Owen 1837) from Miranda River, Mato Grosso do Sul State (20°14'27.30"S/56°23'59.30"W), and two species (*Palaeolama major* Liais 1872 and *E. laurillardi*) from Toca dos Ossos Cave, Ourolândia, Bahia State (10°55"52"S/41°03'24"W), both in Brazil, were analyzed for their isotopic (δ^{13} C, δ^{18} O) content.

Material of *E. laurillardi* (CAP/1B-349), *Glyptotherium* sp. (CAP/1B-345), *H. paulacoutoi* (CAP/1B-340) and *T. platensis* (CAP/1B-355) from Mato Grosso do Sul State are allocated at "Laboratório de Estudos Paleobiológicos" (LEPBio), in Universidade Federal de São Carlos *campus* Sorocaba, Sorocaba, São Paulo, Brazil. Material of *E. laurillardi* (LEG 1636) from Bahia State and *P. major* (LPUFS 5219) are allocated at "Laboratório de Ecologia e Geociências" (LEG) of Universidade Federal da Bahia (IMS/CAT, Vitória da Conquista, Bahia, Brazil) and "Laboratório de Paleontologia" of Universidade Federal de Sergipe (LPUFS, São Cristovão, Sergipe, Brazil), respectively.

The fossils from the Mato Grosso do Sul State were found by local residents in dredged sediments from the Miranda River channel, in the region of Serra da Bodoquena, and donated to the authors in 2014. In total, ten specimens were collected and identified, consisting of one calcaneus and one phalange attributed to *Eremotherium*

laurillardi, four osteoderms of *Glyptotherium* sp., two osteoderms of *Holmesina paulacoutoi* and one tooth of *Toxodon platensis* (Pansani et al., 2016). Caves in the Serra da Bodoquena karst (Salles, 2006; Scheffer et al., 2010; Oliveira, 2013; Oliveira et al., 2017) and riverbank outcrops along te Miranda River (Scheffer et al., 2010) are known to preserve remains of Pleistocene mammals and are probably the source deposits from where the fossils were exhumed and/or transported out to the river channel.

Despite the low quantity of recovered specimens, the high representation of osteoderms and teeth is favoured by their greater numbers in mammal skeletons. Furthermore, osteoderms, teeth, calcanea and phalanges are more easily moved by hydraulic flow when compared with larger and heavier elements (Behrensmeyer, 1975; Frison and Todd, 1986), increasing the probability of them being introduced to the river channel. The disarticulated condition and high transport potential of the bones, in addition to the identification of abrasion marks on some specimens, characterize assemblages tipically exposed to high hydraulic energy (Aslan and Behrensmeyer, 1996; Fernández-Jalvo and Andrews, 2003; Van Orden and Behrensmeyer, 2010). This does not mean, however, that the fossils were necessarily transported very distant from their source areas, as suggested by actualistic taphonomic experiments involving fluvial transport (Aslan and Behrensmeyer, 1996).

The samples analyzed here from the Bahia State come from the Toca dos Ossos Cave, a limestone cave located near the municipality of Ourolândia. The cave consists of a main stream passage associated with ramifications, exhibiting a maze pattern (Cartelle 1992; Lessa et al., 1998; Auler et al., 2006). A diverse and abundant mammal paleofauna has been found in the upper and lower levels of the cave. Isotopic data of some of these recovered taxa has been previously published and are included in the present study (MacFadden et al., 1999; Sánchez et al., 2004; MacFadden, 2005), while a tooth referred to *Palaeolama major* and a tooth referred to *Eremotherium laurillardi* are here analyzed for the first time. Auler et al. (2006) argued that the predominant abundance of large species in the Toca dos Ossos Cave was explained by the high influence of runoffs events in the accumulation of fossils. This is suggested by the fact that bones are found disarticulated and broken, the absence of atypical fossil deposits at some pitfalls, the recurrent association of fossils and fluvial sediments in the flood prone areas, and a bias towards the preservation of larger and heavier bones probably due to selective transportation favouring the removal of smaller and lighter elements (Auler et al., 2006).

2.2. Isotopic Paleoecology

Analyses were conducted at the Center for Applied Isotope Studies, University of Georgia, USA. The hydroxyapatite was extracted from fractions of enamel (*T. platensis*, *P. major*), dentine (*E. laurillardi* from Bahia) and bones (*E. laurillardi* from Mato Grosso do Sul, *H. paulacoutoi* and *Glyptotherium* sp.). Although bone tissue is more susceptible to diagenesis, recent studies have shown that data extracted from it can be reliable, as well as that from dentine and enamel (Lee-Thorp and Sponheimer, 2003; MacFadden et al., 2010; Pérez-Crespo et al., 2012; Dantas et al., 2017).

Here, we used a technique that separates the bioapatite fraction from diagenetic carbonates, by utilizing diluted acetic acid and preparation of bone (Cherkinsky, 2009). To remove these diagenetic carbonate compounds the bone is soaked overnight in 1N acetic acid, then washed free of acetic acid by repeated decantation. Loose or extraneous material is discarded and the bone sample is dried at ~ 70° C.

After drying, a sample is selected for further preparation. The bone is gently

crushed to small fragments less than 1 mm but not to a fine powder, for further cleaning. The powdering of the poor preserved bone leads to completed dissolving collagen and destruction of structure bioapatite. The bone fragments are again reacted with 1N acetic acid in a 250-ml Erlenmeyer flask, periodically evacuated to remove air and/or CO_2 from micropores, after which the flask is returned to atmospheric pressure to force fresh acid into microspaces of the sample. This process of evacuation and repressuring is continued at about 20 minutes intervals until no substantial release of gas as fine foamy bubbles occurs, even at the vapour pressure of water. The process of evacuation and repressurization to atmospheric pressure should be repeated at least 4-5 times, the last reaction being overnight (20+ hours) under atmospheric pressure, because the reaction of acidification of bioapatite by acetic acid could continue in the vacuum.

Once the evolution of fine gas bubbles has ceased (virtually an end point to the reaction) it can be assumed that all secondary or surface exchanged carbonates have been removed. The completely cleaned bone sample is then washed free of acetic acid by repeated soaking and decantation with demineralised water and then vacuum-dried. The sample is now ready for isotopic analysis of carbon in bioapatite and for collagen extraction.

For analysis of carbon isotopes in bioapatite approximately 100-500 mg of the cleaned bone powder is transferred to a vacuum flask and evacuated to remove air. The chemically cleaned sample was then reacted under vacuum with 100% H₃PO₄ to dissolve the bone mineral and release carbon dioxide from bioapatite for carbon and oxygen isotope ratio analysis.

The released CO_2 is purified by cryogenic separation and collected in sealing tubes for AMS and stable isotope analyses. Bioapatite carbon content in modern bone is about 1% and about 0.8% in the modern enamel. However, in archaeological samples after treatment with acetic acid this value should be in the range 0.4-0.7%; therefore 100 mg of bone should yield about 0.4-0.7 mg of carbon. If yield are much higher it is probable that diagenetic carbonates were not completely removed.

The stable isotope ratios δ^{13} C and δ^{18} O were measured from separated aliquotes using mass spectrometer Delta V combined with gas bench. The results reported relative to V-PDB with the standard deviation 0.2‰ or better.

Carbon isotopic data (δ^{13} C) enable paleoenvironmental inferences and reconstructions of landscape configurations by identifying the dominant plant groups, by recognizing the isotopic signatures of their photosynthetic pathways recorded in animal tissues through composition of animal's diet (Rundel and Ehlering, 1989; Clementz, 2012), dominated as C₃ plants (trees, shrubs, forbs, herbaceous dicotyledonous, leaves, fruits and high latitude and high-altitude grasses), C₄ plants (grasses and some monocotyledonous and pteridophytic trees from tropical/temperate environments) and CAM plants (succulent Crassulaceae).

Both C₃ and C₄ cycle pathways, utilized by the largest number of plants, fractionate carbon in different forms, and consequently in different proportions. In carbon isotopic analyses a significant difference between values of C₃ and C₄ plants can be observed, in which the average value of C₃ plants is -27 ± 3 ‰, in C₄ is -13 ± 2 ‰, and for CAM the values are intermediate between C₃ and C₄ (MacFadden et al., 1994; Koch et al., 1998; MacFadden, 1999; Dantas and Cozzuol, 2016).

The ¹³C values of carbonate from bones and teeth of the species were calculated based on the study of Tejada-Lara et al. (2018). The enrichment of studied taxa varied from 13.36‰ to 14.35‰, thus, we opted to use the usually value for megamammals studies: 14‰ (*e.g.* Cerling & Harris, 1999).

Informations uncovered by oxygen isotopic analyses (δ^{18} O) can allow

interpretations of aspects of the abiotic environment, such as conditions prevailing in the environment (*e.g.* temperature, precipitation and humidity; MacFadden et al., 1999; Yann et al., 2013). The oxygen isotopes are incorporated into the tissues of animals through consumption of the available atmospheric oxygen, directly by drinking surface water or indirectly by eating plants (Ayliffe et al., 1992; Bryant and Froelich, 1995; Bocherens and Drucker, 2013).

Reference used for isotopic values were V-PDB (δ^{13} C) and V-SMOW (δ^{18} O) (Coplen, 1995). In addition, published isotopic data for *Equus neogeus, Notiomastodon platensis* (= *Stegomastodon waringi*; Mothé et al., 2012) and *Toxodon platensis* from Toca dos Ossos, Bahia, were included in our analysis (MacFadden et al., 1999; Sánchez et al., 2004; and MacFadden, 2005). Suess Effect (+2%; Keeling, 1979) was considered to estimate the proportion of consumed food resources, because of the decrease of ¹⁴C in atmospheric CO₂ due the high combustion emissions by fossil fuels.

Proportions were estimated through one isotope mixing models that include a refinement of proportion of food types resources using carbon and oxygen isotopic data:

$$\delta^{13}C_{\text{mix}} = \delta^{13}C_1f_1 + \delta^{13}C_2f_2 (1)$$
$$1 = f_1 + f_2 (2)$$

Where resources are represented by: $C_1f_1 = C_3$ plants, $C_2f_2 = C_4$ plants.

Niche breadth (*B*) of all the species was calculated by the Levins' (1968) measure, where pi = resources consumed:

$$B = \frac{1}{\Sigma p_i^2}$$
(3)

These values were standardized (B_A) from 0 to 1, by the following equation, where N = total of resources analyzed:

$$B_A = \frac{B-1}{N-1} \quad (4)$$

The niche overlap of all species from each location was calculated considering Pianka's (1973) equation, where pij = sum of resources of one specie and pik = sum of resource of another species:

$$O_{jk} = \frac{\Sigma p_{ij} \cdot p_{ik}}{\sqrt{\Sigma p_{ij}^2 \cdot \Sigma p_{ik}^2}} (5)$$

When the result of the equation is equal to zero (0), it is interpreted that there is no niche overlap. When the result is equal to one (1), it is interpreted that there is total overlap (*e.g.* Dantas et al., 2017). From intermediate values, it is possible to infer if there was low (<0.3), intermediate (0.30 < x < 0.70) or high (> 0.7) niche overlap between the animals.

Table 2. Results of Paleoecology of megamammals from both localities within Brazilian Intertropical Region.

Locality/taxa	N	Pi		mean±s		л		0			
		C ₃ plants	C ₄ plants	δ ¹³ C (‰)	δ ¹⁸ O (‰)	B_A			0		
Toca dos Ossos/BA							En	Np	Тр	Pm	El
E. neogaeus (En)	2	0.00	1.00	1.4±0.42	30.03±0.81	0	-	0.83	0.47	0.93	0.20
N. platensis (Np)	2	0.40±0.16	0.60±0.60	-6.6±2.26	29.88±1.31	0.84	0.83	-	0.88	0.97	0.71
T. platensis (Tp)	2	0.65±0.24	0.45±0.24	-10.15±3.46	28.21±1.77	0.69	0.47	0.88	-	0.76	0.95
P. major (Pm)	1	0.28	0.72	-5.07	25.68	0.67	0.93	0.97	0.76	-	0.54
E. laurillardi (El)	1	0.83	0.17	-12.61	24.62	0.40	0.20	0.71	0.95	0.54	-
Miranda River/MS							El	G		Тр	Нр
E. laurillardi (El)	1	0.75	0.25	-11.51	25.40	0.60	-	0.76		0.33	0.88
Glyptotherium sp. (G)	1	0.38	0.62	-6.29	25.15	0.89	0.76	-		0.86	0.97
T. platensis (Tp)	1	0.02	0.98	-2.76	25.70	0.04	0.33	0.86		-	0.73
H. paulacoutoi (Hp)	1	0.49	0.51	-7.77	26.22	0.99	0.88	0.9	7	0.73	-

Proportions of food resources ($pi - C_3$ plants and C_4 grass), isotopic values for $\delta^{13}C$ (‰) and $\delta^{18}O$ (‰), standardized niche breadth breadth (B_A) and niche overlap (O) between the individuals of each site, for megamammals from Toca dos Ossos, Bahia State, and Miranda River, Mato Grosso do Sul State, localities within Brazilian Intertropical Region.

3. Results

Lowest δ^{13} C values in Mato Grosso do Sul and Bahia States were observed in *E. laurillardi* (δ^{13} C = -11.51‰, -12.61‰, respectively), while highest δ^{13} C values were found for *T. platensis* in Mato Grosso do Sul State (δ^{13} C = -2.76‰) and *E. neogeus* in Bahia State (δ^{13} C = 1.4±0.42; Table 1, Figure 2).

The proportion of resources consumed on the diet is interpreted as related to niche width, where *T. platensis* had higher consumption of C₄ grasses and a narrower niche width ($B_A = 0.04$) in Mato Grosso do Sul State. *E. laurillardi, Glyptotherium* sp. and *H. paulacoutoi* presented intermediate values of mixed balanced diets and consequently broader niche widths ($B_A = 0.60$, 0.89 and 0.99, respectively). In Bahia State, *E. neogeus* had the lowest niche width among all species ($B_A = 0$), with an exclusive C₄ diet, followed by *E. laurillardi*, predominantly C₃ plant-diet ($B_A = 0.40$), and *P. major*, predominantly C₄ diet ($B_A = 0.67$). *T. platensis* and *N. platensis* presented balanced consumption of both resources and broader niche widths ($B_A = 0.69$ and 0.84).

In Mato Grosso do Sul State, all individuals presented isotopic oxygen values around 25‰, a mean of $\delta^{18}O = 25.48\pm0.26$ ‰, while in Bahia State some species showed significantly higher oxygen values (*e.g. E. neogeus*, *N. platensis* and *T. plastensis*) and a final mean of $\delta^{18}O$ also higher, around 27.66±1.29‰.

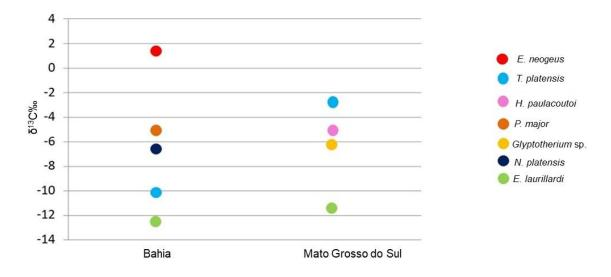


Figure 2. Scatter-plot of δ^{13} C values of the megafauna species from Bahia and Mato Grosso do Sul States.

4. Discussion

4.1. Isotopic Paleoecology ($\delta^{13}C$), niche breadth (B_A) and niche overlap (O)

Our results for Bahia State show *E. neogeus* as the most specialist species, with a restricted diet composed of C_4 plants, what can be problematic in competitive scenarios. Elseways, *N. platensis*, *T. platensis*, *E. laurillardi*, and *P. major* showed more flexible diets. Niche breadth showed lowest overlap for the horse *E. neogeus* with the giant ground sloth *E. laurillardi*, due to the high diffencial proportion of resources contribution on their diets. Otherwise, the highest overlap in Bahia State was between *N. platensis* and *P. major*, well sustained by their similar mixed diet with preference for C_4 grasses.

In Mato Grosso do Sul State, *Eremotherium laurillardi* and *T. platensis* occupy more differentiated niches, which facilitates possible coexistence of both species in this region. In meantime, *T. platensis* and *Glypotherium* sp. occupy more similar niches.

Thus, if both species coexisted, and depending on their foraging behaviors, they could have competed for resources and have potentially caused an ecological competitive scenario.

E. laurillardi is commonly known as a generalist species (*e.g.* Dantas et al., 2017), able to cross the Americas and considered a Panamerican species (Cartelle and Iuliis, 1995) due to its wide distribution and good adaptation to diverse habitats. Our results are congruent with this hypothesis and suggest a generalist diet with preference for C_3 plants in both areas. In contrast, *T. platensis* show a curious pattern, having a mixed-feeding diet in Bahia State but a high consumption of C_4 grasses comprising almost all its diet in Mato Grosso do Sul.

A mixed feeding diet is often attributed to *T. platensis* in South America (*e.g.* MacFadden, 2005; Dantas et al., 2013; 2017), however this pattern of high consumption of C₄ grasses is unusual, and was already found in Southern Brazil (*e.g.* Lopes et al., 2013). It could be justified by food shortage or as a consequence of specific ecological pressures (*e.g.* competition with other species), possibly influenced by temperature oscillations that occurred during the Pleistocene and/or expansion of C₄ grasses and dry woods due to fire regimes. Fire regimes can occur naturally through vegetation – characteristic of Cerrado *stricto sensu* in Brazil for example (Miranda et al., 2009). Nevertheless, further studies and expansion of the number of samples analyzed are necessary to clarify this question.

Regardless of the exact circumstances that generated these patterns, the feeding habits found for *T. platensis* in Mato Grosso do Sul State indicate high ecology plasticity, being able to exist in different environments despite the unavailability of certain food items or other possible ecological pressures. This could represent important information when trying to elucidate paleobiogeographic patterns in the distribution of

megamammals in Brazil and even South America, once we can explore more regions and data.

In short, we present interpretations that corroborate some inferences for species recovered in Bahia State, for example, the higher δ^{13} C values referred to *E. neogeus* indicating a grazer C₄ diet (*e.g.* MacFadden, 1999; Dantas et al., 2017), but differ from what was expected for the other species. According to published studies for the Northeast Brazil (northern portion of BIR), a predominantly C₃ diet is attributed to *P. major*, which is characteristic of forest border areas or preference for shrubs in open areas (Marcolino et al., 2012). Our results showed a preference for C₄ grasses for this species, suggesting the occurrence of open areas.

Toxodon platensis, *N. platensis* and *E. laurillardi* are usually considered generalists, with diets composed of a mixture of C₄ (grasses and herbaceous) and C₃ (fruits leaves and barks) plants (MacFadden, 1994; MacFadden, 2005; Asevedo et al., 2012; Dantas and Cozzuol., 2016; Dantas et al., 2017), but for Toca dos Ossos, Bahia, *T. platensis* has already been considered a great consumer of C₃ plants (Dantas et al., 2017). Our unexpected results are the well-balanced diet for *T. platensis* in Bahia State but drastically focused on C₄ grasses in Mato Grosso do Sul State, depicting a higher niche width for *T. platensis* in Bahia State (Figure 3). *Notiomastodon platensis* is considered a C₄ grazer or a mixed feeder for some localities in northeast of BIR, including Toca dos Ossos, Bahia (Sánchez et al., 2004; Dantas et al., 2017), and our results corroborate mixed feeding for this taxon.

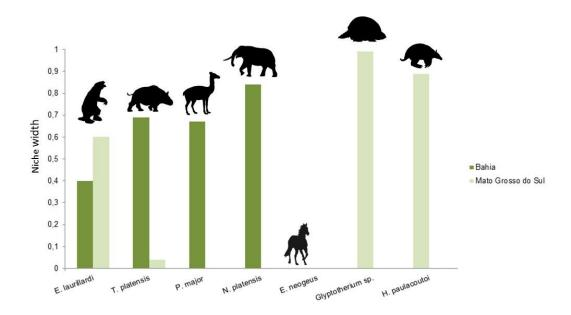


Figure 3. Isotopic niches width of the megamammals from Toca dos Ossos, Bahia State and Rio Miranda, Mato Grosso do Sul State.

Comparison of niche overlap between *E. laurillardi* and *T. platensis*, the species analyzed in both studied areas (Figures 4-5), shows that *E. laurillardi* and *T. platensis* had a lower niche overlap in Mato Grosso do Sul State and higher one in Bahia State.

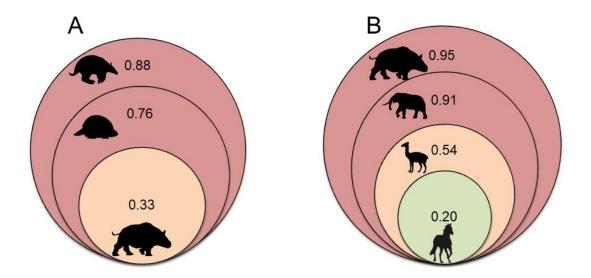


Figure 4. Niche overlaps for *E. laurillardi* in Mato Grosso do Sul State (A): *Ojk* with *T.* platensis = 0.33, *Ojk* with *Glyptotherium* sp. = 0.76 and *Ojk* with *H. paulacoutoi* = 0.88 and in

Bahia State (B): Ojk with *E. neogeus* = 0.20, Ojk with *P. major* = 0.54, *N. platensis* = 0.71, Ojk with *T. platensis* = 0.95. Niche overlap of *E. laurillardi* with *T. platensis* is narrower in Mato Grosso do Sul.

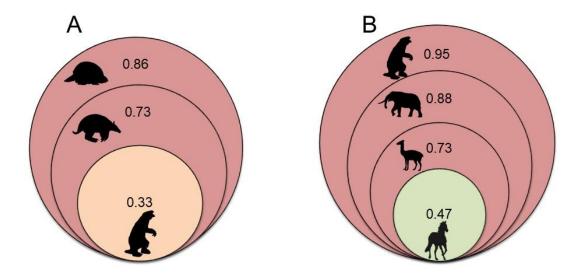


Figure 5. Niche overlaps for *T. platensis* in Mato Grosso do Sul State(A): *Ojk* with *E. laurillardi* = 0.33, *Ojk* with *H. paulacoutoi* = 0.73, *Ojk* with *Glyptotherium* sp. = 0.86, and in Bahia State (B): *Ojk* with *E. neogeus* = 0.47, *Ojk* with *P. major* = 0.73, *Ojk* with *N. platensis* = 0.88, *Ojk* with *E. laurillardi* = 0.95. Niche overlap of *T. platensis* with *E. laurillardi* is narrwoer in Mato Grosso do Sul.

4.2. Paleoenvironmental reconstruction

In Mato Grosso do Sul State, all individuals presented isotopic oxygen values ranging around 25‰, lower than the mean value found in Bahia, which could suggest that (1): Mato Grosso do Sul landscapes were more humid than those of Bahia during some period of the Pleistocene, or (2): that the megamammals from Mato Grosso do Sul State drank from rivers and lakes with low evaporation and consequently not enriched δ^{18} O waters.

Our results also seem to agree with previous studies that indicate the existence of a moisture corridor in this region based on studies of stalagmites (*e.g.* Novello et al., 2017). However, it is necessary additional studies and dating of materials from Mato Grosso do Sul, in order to have more accurate comparisons of oxygen values, considering the absolute ages in which these animals lived and what their paleoclimatic scenario would be at the given time.

The high oxygen isotopic values for *E. neogeus*, *N. plastensis* and *T. platensis* in Bahia, in contrast to those found in Mato Grosso do Sul individuals that are lower (Table 1), can (1): reflect paleoclimate differences between these localities, (2): indicate a common water source with constant isotopic content for Mato Grosso do Sul species and distinct water sources, such as rivers (depleted) or lakes (enriched), for Bahia State species, or (3): indicate distinct time periods with distinct isotopic compositions of the available local water for Bahia species. The fact that this pattern was recorded by individuals referred to different taxonomic groups makes it unlikely that it was produced by intrinsic physiological factors (Kohn et al., 1996).

In the present study we unveil that perhaps the same faunistic composition in different geographical areas is not enough to delimit the RIB: one reason for this is that although the same animal was found in Mato Grosso do Sul and Bahia States (*T. platensis*), feeding behavior were different in each region, what could be the result of different climate patterns and vegetation configurations. Given these data, it is possible that the RIB could be larger than proposed in previous models (*e.g.* Cartelle 1999), have other limits still unknown, or even does not exist at all. It is necessary to reflect on the RIB definition and its limits in the light of standardized data access, and additional studies should be performed to evaluate these hypotheses, especially including other regions.

In short, our results corroborate a savanna-like vegetation with fragments of forests for both localities in the BIR region (Figure 6, 7), with a probable abundance of C_4 grasses in open landscapes, but wetter climatic conditions in Mato Grosso do Sul State.




Figure 6. Reconstruction of the environment of Mato Grosso do Sul State. Art: Julia Oliveira (2018).




Figure 7. Reconstruction of the environment of Bahia State. Art: Julia Oliveira (2018).

5. Conclusions

Carbon isotopic analyses of fossil teeth and bones of megammamals from two localities in the Brazilian Intertropical Region (BIR), Mato Grosso do Sul and Bahia States, indicate two different feeding styles for the individuals recovered in both localities: a mixed feed diet, including C_3 and C_4 grasses, and a specialized grazing habit. Moreover, there is a noteworthy difference in oxygen values, higher in specimens from Bahia when compared with those of Mato Grosso do Sul, what can suggest wetter climate for Mato Grosso do Sul State and drier conditions for Bahia State, or differential enrichment in waters sources due to evaporation in Bahia State. Different feeding diets were inferred for *T. platensis* in each locality. In Mato Grosso do Sul State, *T. platensis* presented a diet consisting of predominant consumption of C_4 grasses, while in Bahia it presented a balanced consumption of all resources. The notorious differences found in each region for this species can reflect (1): casual ecological pressures or environmental dynamics that occurred in its environments, resulting in behavior changes and ecological strategies or (2): opportunistic adaptation to different vegetation types in each area, what can be compared to latitudinal variations in diets of gomphotheres and horses across the Americas (*e.g.* MacFadden et al., 1999, Prado et al., 2001). Through this scenario, it is possible to infer that these megamammals of Mato Grosso do Sul and Bahia States lived in a mosaic of a diverse landscape, with forested environments and dry grasslands in savanna-like environments, especially in Bahia, and also stimulates the investigation of possibilities of ecological interactions that could influence their eating habits.

The extrapolation of the BIR as a phytogeographic region, as proposed by Cartelle (1999), may be problematic. We reinforce the necessity of more works in these and other regions of Brazilian Intertropical Region (BIR) and a bigger set of data, focusing on larger collections and analysis of more species.

The inferences of this study support significant paleoenvironmental and paleoecological variability within the Brazilian Intertropical Region and raises the question of if the sharing of species is enough to define paleobiogeographic regions. Similar studies in other areas may contribute to the refinement of paleobiogeographic delimitations.

Competing interests

We declare we have no competing interests.

Funding

Isotopic analyses were possible with funds from Conselho Nacional de Desenvolvimento Científico e Tecnológico [CNPq proc. 404684/2016-5].

Acknowledgements

We are thankfull to Conselho Nacional de Desenvolvimento Científico e Tecnológico (CNPq) for first author's masters' scholarship and for finantial support for isotopic analyses (Universal, proc. 404684/2016-5). Thanks to Júlia Oliveira and Gabriel de Carvalho for paleoart reconstructions. We are grateful to Dr. Aline M. Ghilardi, Dr. Marcelo Adorna Fernandes, Dr. Ireneu Bianchini Junior and Dr. Felisa Smith for critical review of the manuscript. Thanks to Programa de Pós-Graduação em Ecologia e Recursos Naturais (PPGERN/UFSCar) for financial support which made it possible to carry out preliminary results of this work for scientific events. We are thankful to the editor and the reviewers for their valuable suggestions which helped us to improve the quality of this manuscript.

References

Asevedo, L., Winck, G.R., Mothé, D., Avilla, L.S., 2012. Ancient diet of the Pleistocene gomphothere Notiomastodon platensis (Mammalia. Proboscidea, Gomphotheriidae) from lowland mid-latitudes of South America: Stereomicrowear and tooth calculus combined. Quaternary analyses International 255. 42-52. DOI:10.1016/j.quaint.2011.08.037

Aslan, A., Behrensmeyer, A. K., 1996. Taphonomy and time resolution of bone assemblages in a contemporary fluvial system: the East Fork River, Wyoming. Palaios 11, 411-421. DOI: 10.2307/3515209.

Auler, A.S., Piló, L.B., Smart, P.L., Wang, X., Hoffmann, D., Richards, D.A., Edwards, R.L., Neves, W.A., Cheng, H., 2006. U-series dating and Taphonomy of Quaternary vertebrates from Brazilian caves. Palaeogeography, Palaeoclimatology, Palaeoecology 240, 508–522. DOI:10.1016/j.palaeo.2006.03.002.

Ayliffe, L.K., Lister, A.M., Chivas, A.R., 1992. The preservation of glacialinterglacial climatic signatures in the oxygen isotopes of elephant skeletal phosphate. Palaeogeography, Palaeoclimatology, Palaeoecology 99, 179-191. DOI:10.1016/0031-0182(92)90014-v

Bacon, D.C., Molnar, P., Antonelli, A., Crawford, A.J., Montes, C., Vallejo-Pareja, M.C., 2016. Quaternary glaciation and the Great American Biotic Interchange. Geology 44-5, 375-378. DOI:10.1130/G37624.1

Barbosa, E.F.F.M., 2012. As evidências paleoclimáticas do sudoeste do município de Corumbá/MS. Revista Geonorte 2-4, 421-433.

Bargo, S.M., Toledo, N., Vizcaíno, S.F., 2006. Muzzle of South American Pleistocene Ground Sloths (Xenarthra, Tardigrada). Journal of Morphology 267, 248-263. DOI: Bargo, S.M., Vizcaíno, S.F., 2008. Paleobiology of Pleistocene ground sloths (Xenarthra, Tardigrada): biomechanics, morphogeometry and ecomorphology applied to the masticatory apparatus. Ameghiniana Revista de la Asociación Paleontológica Argentina 45-1, 175-196. ISSN 0002-7014

Barnosky, A.D., Koch, P.L., Feranec, R.S., Wing, S.L., Shabel, A.B., 2004. Assessing the Causes of Late Pleistocene Extinctions on the Continents. Science 306, 70-75. DOI: 10.1126/science.1101476

Barnosky, A.D., Lindsey, E.L., 2010. Timing of Quaternary megafaunal extinction in South America in relation to human arrival and climate change. Quaternary International 217, 10-29. DOI:10.1016/j.quaint.2009.11.017

Barnosky, A.D., Lindsey, E.L., Villavicencio, N.A., Bostelmann, E., Hadly, E.A., Wanket, J., Marshall, C.R., 2016. Variable impact of late-Quaternary megafaunal extinction in causing ecological state shifts in North and South America. Proceedings of the National Academy of Sciences USA 113, 856-861. DOI:10.1073/pnas.1505295112

Ben-David, M., Flaherty, E. A., 2012. Stable isotopes in mammalian research: a beginner's guide. Journal of Mammalogy 93, 312-328. DOI:10.1644/11-MAMM-S-166.1

Behrensmeyer, A.K., 1975. The taphonomy and paleoecology of Plio-Pleistocene vertebrate assemblage east of Lake Rudolf, Kenya. Bulletin of the Museum of Comparative Zoology 146, 473–578.

Bryant, J.D., Froelich, P.N., 1995. A model of oxygen isotope fractionation in body water of large mammals. Geochimica et Cosmochimica Acta 59-21, 4523-4537. DOI:10.1016/0016-7037(95)00250-4

Bocherens, H., Drucke, D.G., 2013. Terrestrial Teeth and Bones. In: Elias S.A. (Ed.), The Encyclopedia of Quaternary Science, Amsterdam: Elsevier, pp. 304-314. Cartelle, C. 1992. Edentata e Megamamíferos Herbívoros Extintos da Toca dos Ossos (Ourolândia, BA, Brasil). PhD Thesis, Universidade Federal de Minas Gerais.

Cartelle, C., 1999. Pleistocene mammals of the cerrado and caatinga of Brazil. In: Eisenberg, J.B., Redford, K.H. (Ed.), Mammals of the Neotropics. The Central Neotropics. University of Chicago Press, Chicago, pp. 27-46.

Cartelle, C., Iuliis, G., 1995. *Eremotherium laurillardi* – the Panamerican Late Pleistocene megatheriid sloth. Journal of Paleontology 15, 830–841. DOI:10.1017/S1477201905001781

Cerling, T.E., Harris, J.M., 1999. Carbon isotope fractionation between diet and bioapatite in ungulate mammals and implications for ecological and paleoecological studies. Oecologia 120, 347-363. DOI:10.1007/s004420050868

Clementz, M.T., 2012. New insight from old bones: stable isotope analysis of fossil mammals. Journal of Mammalogy 93-2, 368-380. DOI:10.1644/11-MAMM-S-179.1

Cherkinsky, A., 2009. Can we get a good radiocarbon age from "bad bone"? Determining the reliability of radiocarbon age from bioapatite. Radiocarbon 51-2, 647-655. DOI:10.1017/S0033822200055995

Coplen, T.B., 1995. Discontinuance of SMOW and PDB. Nature 375, 285. DOI:10.1038/375285a0

Dale, V.H., Joyce, L.A., McNulty, S., Neilson, R.P., Ayres, M.P., Flannigan, M.D.,
Hanson, P.J., Irland, L.C., Lugo, A.E., Peterson, C.K., Simberloff, D., Swanson, F.J., Strocks,
B.J, Wotton, M. 2001. Climate Change and Forest Disturbances. BioScience Journal 51(9),
723-734. DOI:10.1641/0006-3568(2001)051[0723:CCAFD]2.0.CO;2

Dantas, M.A.T., Dutra R.P., Cherkinsky, A., Fortier, D.C., Kamino, L.H.Y., Cozzuol, M.A., Ribeiro, A.S., Silva, F.V., 2013. Paleoecology and radiocarbon dating of the Pleistocene megafauna of the Brazilian Intertropical Region. Quaternary Research 79, 61-65.

Dantas, M.A.T., Cozzuol, M.A., 2016. The Brazilian Intertropical Fauna from 60 to About 10 ka B.P.: Taxonomy, Dating, Diet, and Paleoenvironments. In: Gasparini, G., Rabassa, J., Deschamps, C., Tonni, E. (Eds.), Marine Isotope Stage 3 in Southern South America, 60 KA B.P.-30 KA B.P.. Springer Earth System Sciences. Springer, Cham, pp. 207-226.

Dantas, M.A.T., Cherkinsky, A., Bocherens, H., Drefahl, M., Bernardes, C., França, L.M., 2017. Isotopic paleoecology of the Pleistocene megamammals from the Brazilian Intertropical Region: Feeding ecology (δ^{13} C), niche breadth and overlap. Quaternary Science Reviews 170, 152-163. DOI:10.1016/j.quascirev.2017.06.030

Fernández-Jalvo, Y., Andrews, P., 2003. Experimental effects of water abrasion on bone fragments. Journal of Taphonomy 3, 147–163.

Feng, X., Porporato, A., Rodriguez-Iturbe, I. 2013. Changes in rainfall seasonality in the tropics. Nature Climate Change 3, 881-815. DOI: 10.1038/nclimate1907

Ferraz-Vicentini, K.R., Salgado-Labouriau, M.L., 1996. Palynological analysis of a palm swamp in Central Brazil. Journal of South American Earth Sciences 9, 207-219. DOI:10.1016/0895-9811(96)00007-7

Figueirido, B., Soibelzon, L.H., 2009. Inferring palaeoecology in extinct tremarctine bears (Carnivora, Ursidae) using geometric morphometrics. Lethaia 43-2, 209-222. DOI:10.1111/j.1502-3931.2009.00184.x.

França, L.M., Dantas, M.A.T., Bocchiglieri, A., Cherckinsky, A., Ribeiro, A.S., Bocherens, H., 2014. Chronology and ancient feeding ecology of two upper Pleistocene megamammals from the Brazilian Intertropical Region. Quaternary Science Reviews 99, 78-83. DOI:10.1016/j.quascirev.2014.04.028

Frison, G.C., Todd, L.C., 1986. The Colby Mammoth Site: Taphonomy and

Archaeology of a Clovis kill in northern Wyoming. University of New Mexico Press, Albuquerque.

Gill, J.L., Williams, J.W., Jackson, S.T., Lininger, K.B., Robinson, G.S., 2009. Pleistocene megafaunal collapse, novel plant communities, and enhanced fire regimes in North America. Science 326-5956, 1100-1103. DOI:10.1126/science.1179504

Keeling, C.D., 1979. The Suess effect: ¹³Carbon-¹⁴Carbon interrelations. Environment International 2, 229-300. DOI:10.1016/0160-4120(79)90005-9

Kohn, M.J., Schoeninger, M.J., Valley, J.W., 1996. Herbivore tooth oxygen isotope compositions: Effects of diet and physiology. Geochimica et Cosmochimica Act, 60-20, 3889-3896. DOI:10.1016/0016-7037(96)00248-7

Koch, P.L., Hoppe, K.A., Webb, D., 1998. The isotopic ecology of late Pleistocene mammals in North America, Part 1. Florida. Chemical Geology 152, 119-138. DOI:10.1016/s0009-2541(98)00101-6

Koch, P.L., Barnosky, A.D., 2006. Late Quaternary Extinctions: State of the Debate. Annual Review of Ecology, Evolution, and Systematics 37, 215-250. DOI:10.1146/annurev.ecolsys.34.011802.132415

Lee-Thorp, J., Sponheimer, M., 2003. Three case studies used to reassess the reliability of fossil bone and enamel isotope signals for paleodietary studies. Journal of Anthropological Archaeology 22, 208-216. DOI:10.1016/S0278-4165(03)00035-7

Lessa, G., Cartelle, C., Faria, H.D., Gonçalves, P.R., 1998. Novos achados de mamíferos carnívoros do Pleistoceno Final-Holoceno em grutas calcárias do Estado da Bahia. Acta Geologica Leopoldensia 21, 157–169.

Lopes, R.P., Ribeiro, A.M., Dillenburg, S.R., Schultz, C.L., 2013. Late middle to late Pleistocene paleoecology and paleoenvironments in the coastal plain of Rio Grande do Sul State, Southern Brazil, from stable isotopes in fossils of *Toxodon* and *Stegomastodon*. Palaeogeography, Palaeoclimatology, Palaeoecology 369, 385-394. DOI: 10.1016/j.palaeo.2012.10.042

MacFadden, B.J., Wang, Y., Cerling, T.E., Anaya, F., 1994. South American fossil mammals and carbon isotopes: a 25 million-year sequence from the Bolivian Andes. Palaeogeography, Palaeoclimatology, Palaeoecology 107(3-4), 257-268. DOI:10.1016/0031-0182(94)90098-1

MacFadden, B.J., Cerling, T.E., Harris, J.N., Prado, J., 1999. Ancient latitudinal gradients of C_3/C_4 grasses interpreted from stable isotopes of New World Pleistocene horse (*Equus*) teeth. Global Ecology and Biogeography 8, 137–149. DOI:10.1046/j.1466-822X.1999.00127.x

MacFadden, B.J., 2005. Diet and habitat of toxodont megaherbivores (Mammalia, Notoungulata) from the late Quaternary of South and Central America. Quaternary Research 64, 113-124. DOI:10.1016/j.yqres.2005.05.003

MacFadden, B.J., Desantis, L.R.G., Hochstein, J.L., Kamenov, G.D., 2010. Physical properties, geochemistry, and diagenesis of xenarth teeth: prospects for interpreting the paleoecology of extinct species. Palaeogeography, Palaeoclimatology, Palaeoecology 291, 180-9. DOI:10.1016/j.palaeo.2010.02.021

MacFadden, B.J., 2013. Dispersal of Pleistocene *Equus* (Family Equidae) into South America and Calibration of GABI 3 Based on Evidence from Tarija, Bolivia. PLoS ONE, 8-3. DOI:10.1371/journal.pone.0059277

Marcolino, C.P., Isaias, R.M.S., Cozzuol, M.A., Cartelle, C., Dantas, M.A.T., 2012. Diet of *Palaeolama major* (Camelidae) of Bahia, Brazil, inferred from coprolites. Quaternary International 278, 81-86. DOI: 10.1016/j.quaint.2012.04.002

Miranda, Sato M.N., Neto W.N., Aires F.S., 2009. Fires in the cerrado, the Brazilian savanna. In: Tropical Fire Ecology. Springer Praxis Books. Springer, Berlin, Heidelberg,

427-450.

Moreno, P.I., León, A.L., 2003. Abrupt vegetation changes during the last glacial to Holocene transition in mid-latitude South America. Journal of Quaternary Science 18-8, 787-800. DOI:10.1002/jqs.801

Mothé, D., Ávilla, L.S., Cozzuol, M., Winck, G.R., 2012. Taxonomic revision of the Quaternary gomphotheres (Mammalia: Proboscidea: Gomphotheriidae) from the South American lowlands. Quaternary International 276, 2-7. DOI:10.1016/j.quaint.2011.05.018

Norberg, J., Urban, M. C., Vellend, M., Klausmeier, C. A., Loeuille, N. 2012. Ecoevolutionary responses of biodiversity to climate change. Nature Climate Change 2, 747–751. DOI: 10.1038/nclimate1588

Novello, F.V., Cruz, F.W., Vuille, M., Stríkis, N.M., Edwards, R.L., Cheng, H., Emerick, S., de Paula, M.S., Li, X., Barreto, E.S., Karmann, I., Santos, R.V., 2017. A high-resolution history of the South American Monsson from Last Glacial Maximum to the Holocene. Scientific Reports 7, 44267, 1-8. DOI:10.1016/j.epsl.2006.06.019

Oliveira, A.M., 2013. Paleofauna de vertebrados com ênfase em répteis e mamíferos, dos depósitos quaternários da região da Serra da Bodoquena, Mato Grosso do Sul, Brasil. Unpubl. Master Thesis, Universidade Estadual Paulista Júlio de Mesquita Filho, 120 pp.

Oliveira, A.M., Becker-Kerber, B., Cordeiro, L.M., Borgheza, R., Avilla, L.S.; Pacheco, M.L.A.F.; Santos, C.M.D., 2017. Quaternary mammals from Central Brazil (Serra da Bodoquena, Mato Grosso do Sul) and comments on paleobiography and paleoenvironments. Revista Brasileira de Paleontologia 20-1, 31-44. DOI:10.4072/rbp.2017.1.03

Pansani, T.R., Oliveira, A.M., Pacheco, M.L.A.F., 2016. Nova ocorrência de megafauna pleistocênica em Mato Grosso do Sul. Revista do Instituto Geológico 37, 73-85. DOI:10.5935/0100-929X.20160010

Paulo, P. O., Bertini, R. J. 2015. Mamíferos fósseis do limite Pleistoceno/Holoceno do Estado de Goiás. Revista do Instituto Geológico 36(2), 61-75. DOI: 10.5935/0100-929X.20150008

Pérez-Crespo, V.A., Arroyo-Cabrales, J., Alva-Valdivias, L.M.; Morales-Puente, P., Cienfuegos-Alvarado, E., 2012. Diet and habitat definitions for Mexican glyptodonts from Cedral (San Luis Potosí, México) based on stable isotope analysis. Geological Magazine 149-1-, 153–157. DOI:10.1017/S0016756811000951

Pennington, R.T, Prado, D.E., Pendry, C.A., 2000. Neotropical seasonally dry forests and Quaternary vegetation changes. Journal of Biogeography 27-2, 261–273. DOI:10.1046/j.1365-2699.2000.00397.x

Perini, F.A., Guedes, P.G., Moraes Neto, C.R., Fracasso, M.P.A., Cardoso, K.B., Duhá, D., Salles, L.O., 2009. Carnivores (Mammalia, Carnivora) from the Quaternary of Serra da Bodoquena, Mato Grosso do Sul, Brazil. Arquivos do Museu Nacional 67, 119-128. DOI:10.4072/rbp.2017.1.03

Phillips, D.L., 2012. Converting isotope values to diet composition: the use of mixing models. Journal of Mammalogy 93, 342-352. DOI:10.1644/11-MAMM-S-158.1

Prado, J.L., Alberdi, M.T., Azanza, B., Sánchez Chillón, B., Frassinetti, D. 2001. The Pleistocene Gomphotheres (Proboscidea) from South America: Diversity, Habitats and Feeding Ecology. The World of Elephants - Proceedings of the 1st International Congress, 337–340.

Prado, J.L., Alberdi, M.T., 2014. Global evolution of Equidae and Gomphotheriidae from South America. Integrative Zoology 9, 434–44. DOI:10.1111/1749-4877.12064

Rundel, P.W., Ehleringer, J.R., Nag, K.A. 1989. Stable isotopes in ecological research. Springer-Verlag, New York.

Salles, L.O., Cartelle, C., Guedes, P.G., Boggiani, P.C.; Janoo, A., Russo, C.A.M.,

2006. Quaternary mammals from Serra da Bodoquena, Mato Grosso do Sul, Brazil. Boletim do Museu Nacional 521, 1-12. ISSN 0080-312X

Sánchez, B., Prado, J.L., Alberdi, M.T., 2004. Feeding ecology, dispersal, and extinction of South american Pleistocene gomphotheres (gomphotheriidae, proboscidea). Paleobiology 30, 146-161. DOI:10.1666/0094-8373(2004)030<0146:FEDAEO>2.0.CO;2

Scheffler, M.S., Martins, G.R., Kashimoto, E.M., Oliveira, A.M., 2010. Revisão sobre a Paleontologia no Estado do Mato Grosso do Sul: fósseis e afloramentos descritos. Brazilian Geographical Journal: Geosciences and Humanities Research Medium 1, 65–99.

Soibelzon, L.H., Grinspan, G.A., Bocherens, H., Acosta, W.G., Jones, W. Blanco, E.R., Prevosti, F., 2014. South American giant short-faced bear (*Arctotherium angustidens*) diet: evidence from pathology, morphology, stable isotopes, and biomechanics. Journal of Paleontology 88-6, 1240-1250. DOI:10.1666/13-143

Tejada-Lara, J. V., MacFadden, B. J., Bermudez, L., Rojas, G., Salas-Gismondi, R., Flynn, J. J. 2018. Body mass predicts isotope enrichment in herbivorous mammals. Proceedings Royal Society Biology 285, 1-10. DOI:10.1098/rspb.2018.1020

Tomas, W.M., Antunes, P.C., Bordignon, M.O., Camilo, A.R., Campos, Z., Camargo, G., Carvalho, L.F.A.C., Cunha, N.L., Fischer, E., Godoi, M.N. Hannibal, W., Mourão, G., Rimoli, J., Santos, C.F., Silveira, M., Tomas, M.A., 2017. Checklist of mammals from Mato Grosso do Sul, Brazil. Iheringia, Série Zoológica, Porto Alegre 107, e2017155.

Van Deer Hammen, T., 1974. The Pleistocene changes of vegetation and climate in tropical South America. Journal of Biogeography 1, 3-26. DOI:10.2307/3038066

Van Orden, E., Behrensmeyer, A.K. 2010. Bone Abrasion and Transport Distance: Taphonomic Experiments in the East Fork River, Wyoming. Journal of Vertebrate Paleontology 30: 181A.

Vialou, Á.V., Vialou, D. 2009. Dos primeiros povoamentos às ocupações ceramistas

em abrigos rupestres do Mato Grosso. Especiaria – Cadernos de Ciências Humanas 11, 33-54.

Walther, G. 2010. Community and ecosystem responses to recent climate change. Philosophical Transactions of The Royal Society B 365, 2019-2024. DOI:10.1098/rstb.2010.0021

Webb, S.D., 1985. Late Cenozoic of mammal dispersals between the Americas, In: Stelhli, F.G., Webb, S.D., (Eds.), The Great American Biotic Interchange, New York, Plenum Press, 357–386.

Webb, S.D., 2006. The Great American Biotic Interchange: Patterns and processes. Annals of the Missouri Botanical Garden 93, 245–257. DOI:10.3417/0026-6493(2006)93[245:TGABIP]2.0.CO;2

Yann, L.T., Desantins, L.R.G., Haupt, R.J., Romer, J.L., Corapi, S.R., Etterson D.J., 2013. The application of an oxygen isotope aridity index to terrestrial paleoenvironmental reconstructions in Pleistocene North America. Paleobiology 39-4, 576-590. DOI:10.1666/12059